

KING AIRE





Spartan® K3 Tag Axle Chassis

Cummins® X15 Diesel Engine // 605 HP // 1950 lb./ft. torque



Heated Steering Wheel

Valid Digital Glare-Free Dash

Industry-First Comfort Drive™ Adaptive Steering

Mobileye® Lane Tracking and Departure System

OnGuard™ Collision Mitigation Adaptive Cruise **System with Adjustable Following Distance Control**

Italian Leather Driver and Passenger Seats

Heated and Cooled Power Lumbar, Recline, and Footrest Massage Feature

Xite Dash Radio

10" Dual Monitor Nav-N-Go Navigation System Apple CarPlay 360 Camera System

Tri-View Rear Camera Predictive Grid Lines Passenger Side Monitor

Wireless Charging Mats

Push Button Start

Harman Infinity Audio Cockpit Sound System

Auto Motion Power Shades



Four Décor Options: Abilene*, Duxbury*, Naples, and Velluto

Samsung® 55" 8K QLED TV

Bose® 900 Sound Touch Bose® 500 Subwoofer

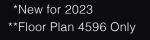
Samsung® 43" 4K QLED in Front Overhead

Italian Leather Sofa and Furniture

Beverage Center** (Optional)

WiFi Ranger Everest System with Aspen Router

Auto Motion Power Shades







ABIL

Three 15M Penguin™ Heat Pump Air Conditioners

Electric Radiant Heat Beneath Main Floor Tile

Bay-Like Bonded Windows

Tile Flooring



All Electric Wolf Induction Cooktop

Viking® Convection Microwave

Viking[®] 22 cu. ft. French Door Refrigerator

Fisher Paykel® Dishwasher

Wolf Coffee Maker* (Optional)

Water Purifier with Dedicated Kitchen Faucet

Super Polished Quartz Countertops

Farmhouse Sink

European Style Hardwood Cabinets with Slab Doors

Available in One Maple or Three Rift Oak Matte or Diamond Gloss Finish Color Options Soft-Close Cabinet Doors

LED Light Undermouted in Pull-Out Pantry and Cabinets

Large Pantry

Pull-Out Shelves Electric Travel Door Lock System

Push-to-Release Drawer Slides

Walk-In Pantry*

Dedicated Serving Tray/Bakeware Space

Kitchen Window (Optional)

*Floor Plan 4596 Only





Euro Booth Dinette

Two Table Leaves Two Folding Chairs

Seven Unique Dinette Configurations Available (Optional)



King Bed with Sleep Number® Mattress

Down-Alternative Fitted Bedspread

Samsung® 50" QLED TV

Bose® Bedroom Speaker

Lighted Cedar-Lined Wardrobe with Safe

Maximized Shoe Storage Shelves

Leather Window Blind System

Bedroom Window

Overhead Cabinet at Head of Bed (Optional)



Glass-Enclosed Residential Shower*

Full-Tiled Shower Walls and Floor

Trough Sink**

Whirlpool® Two-Piece Stacked Washer and Dryer

Oasis 85K BTU Dual Loop Heat with Continuous **Hot Water**

Aqua Miser® Shower System

Super Polished Quartz Countertops

Cathedral Ceiling for Added Height





^{*}Shower sizes vary by floor plan

^{**}Select floor plans

H

Lighted Front Grill Newmar Badge

Industry-Exclusive Full-Paint Masterpiece Finish™ with Cut and Buff

SilverStar Ultra Headlight Bulbs

Push-Button Exterior Baggage Doors

Power Closing System LED Lights in Storage Two Power Pass-Through Storage Trays

Dometic[®] 2.47 cu. ft. Freezer on Pull-Out Tray

Exterior Entertainment Center

43" Samsung® 4K QLED TV

Doorbell and Camera System

Security Lights

Two Girard® Nova Side Awnings

Wind Sensor Remote Control LED Lights





New Traditional and Contemporary Exterior Graphic Designs

Wide Array of Color Combinations

Industry-Exclusive STAR Foundation

Lithium Ion Battery System

Two Lithionics 320 AHR Battery Packs Surge Guard Transfer Switch Heated Bay

12.5 kW Cummins Onan® Diesel Generator

10w Solar Panel (to charge chassis battery)

Four Flexible 100 Watt Solar Panels (Optional)

Tank Dump Side Tilt Mode









ABILENE INTERIOR a. Furniture/Fabric b. Flooring c. Counter Top



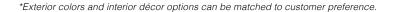












CABINET FINISHES









*Available in Diamond Gloss or Suede Finish

23



Awning Color: Charcoal Tweed

DUXBURY INTERIOR a. Furniture/Fabric b. Flooring c. Counter Top



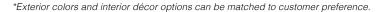












CABINET FINISHES









*Available in Diamond Gloss or Suede Finish

Awning Color: Charcoal Tweed

NAPLES INTERIOR a. Furniture/Fabric b. Flooring c. Counter Top





*Exterior colors and interior décor options can be matched to customer preference.

CABINET FINISHES









*Available in Diamond Gloss or Suede Finish



VELLUTO INTERIOR a. Furniture/Fabric b. Flooring c. Counter Top





*Exterior colors and interior décor options can be matched to customer preference.

CABINET FINISHES









*Available in Diamond Gloss or Suede Finish







INTERIOR/EXTERIOR

DESIGN OPTIONS

- TRADITIONAL -



Awning Color: Linen Tweed





Awning Color: Charcoal Tweed





Awning Color: Charcoal Tweed





Length: 44' 11"



4	5	2	1
_	•	_	

Length	44′ 11″
Width	101.5"
App. Overall Height	13′ 04″
Interior Width	95.5"
Interior Height	85.5"

Grey Tank	80 gal.
Sewage Tank	60 gal.
Water Tank	105 gal.
Furnace	85,000 btu

Length: 44' 11"



Length	44′ 11′
Width	101.5′
App. Overall Height	13′ 04′
Interior Width	95.5′
Interior Height	85.5′

Grey Tank	80 gal.
Sewage Tank	60 gal.
Water Tank	105 gal.
Furnace	85,000 btu

Length: 44' 11"



4558

Lengui	44 11
Width	101.5″
App. Overall Height	13′ 04″
Interior Width	95.5"
Interior Height	85.5"

Grey Tank	80 gal.
Sewage Tank	60 gal.
Water Tank	105 gal.
Furnace	85,000 btu

Length: 44' 11"



4596

Lengin	44 11
Width	101.5"
App. Overall Height	13′ 04″
Interior Width	95.5"
Interior Height	85.5"

Grey Tank	80 gal.
Sewage Tank	60 gal.
Water Tank	105 gal.
Furnace	85,000 btu



KING = 2023

QUALITY YOU CAN FEEL



Like a fine home, the 2023 King Aire is framed 16 inches on center, and is covered by a fiberglass roof with an integrated gutter rail.

SPARTAN®											
FLOOR PLAN	ENGINE HP	AXLE RATIO	FUEL CAP.	WHEEL BASE	FRONT GAWR	REAR GAWR	TAG GAWR	GVWR	GCWR	APP. UVW	APP. NCC
4521	605	4.3	165	292+TAG	20000 lb.	20000 lb.	14000 lb.	54000 lb.	74000 lb.	48800 lb.	5200 lb.
4531	605	4.3	165	292+TAG	20000 lb.	20000 lb.	14000 lb.	54000 lb.	74000 lb.	48800 lb.	5200 lb.
4558	605	4.3	165	292+TAG	20000 lb.	20000 lb.	14000 lb.	54000 lb.	74000 lb.	48700 lb.	5300 lb.
4596	605	4.3	165	292+TAG	20000 lb.	20000 lb.	14000 lb.	54000 lb.	74000 lb.	49200 lb.	4800 lb.

The content in our literature depicts and describes products that are subject to change. For the most recent images and information, please visit NewmarCorp.com.

Lengths, heights, widths, and dry weights are approximate. Weight will vary based on optional equipment added to the above base weight.

GAWR: Gross Axle Weight Rating is the maximum permissible weight for an axle.

GVWR: Gross Vehicle Weight Rating is the maximum permissible weight for a fully loaded motor coach.

GCWR: Gross Combination Weight Rating is the value specified by the manufacturer of the vehicle as the maximum allowable loaded weight of this motor coach and any towed trailer or towed vehicle.

UVW: Unloaded Vehicle Weight is the weight of this motor coach as built at the factory with full fuel, engine oil, and coolants. Does not include cargo, fresh water, propane gas, or dealer-installed accessories.

NCC: Net Carrying Capacity is the maximum weight of all occupants, including the driver, personal belongings, food, fresh water, waste water, propane gas, tools, tongue weight of towed vehicle, dealerinstalled accessories, etc., that can be carried by the motor coach.

Specifications supplied by the chassis manufacturer.

King Aire R-Values:

Roof R-Value = 19

Sidewall R-Value = 11

Floor R-Value = 16

Basement R-Value = 4



FLOOR

PLANS

SPECS







EXTERIOR FEATURES

Full-Paint Masterpiece Finish™ with Cut and Buff and Beta Fusion Protection on Front Cap

Convex Exterior Chrome Mirrors with Remote Control, Defrost, Turn Signals and Side-View Cameras

Entrance Door with Automatic Step

Rear Hitch for Towing Car

Assist Handle at Entrance Door

Dual Latched Front Entrance Door with Power Flush Stepwell Cover

Mud Flaps

Rear Protective Tow Guard with Stainless Steel Newmar Name Cutout

Undercoating

Hydraulic Leveling Jacks

Stainless Steel Exterior Trim Pieces and Entrance Door Kick Panel

Holding Tank Levels Displayed in Exterior Water Works Compartment

Power Door Lift for Engine Access

Two Power Pass-Through Storage Trays with Access from Either Side with One Storage Shelf per Tray

Ajar Warning for Generator Slide, Baggage Doors, Entry Door, Engine Door and Escape Door

Push Button Baggage Door Release, Keyless Entrance Door with Touch Pad and Door Bell

Self-Latching Soft Close Baggage Doors

Power Washer with 50' Hose Reel Connected to Hot Water Line

OPTIONS

Stainless Steel Trim Kit for Exterior Compartment Doors

Flag Pole Bracket

CONSTRUCTION FEATURES

Fiberglass Roof and Integrated Gutter Rail

Gelcoated Fiberglass Exterior Sidewalls, Front and Rear Caps

Aluminum-Frame Sidewalls and Roof Construction, 16" on Center

5/8" Foam Insulation Laminated in Sidewalls and Ceiling

Polar Pak R19 Batten Insulation on Roof

Automatic Mechanical Lock Arms on Non Hydraulic Slideout Rooms-Paddle Style

Egress Door with Ladder System

WINDOWS, AWNINGS, & VENTS

Frameless Double-Pane Tinted Safety-Glass Windows

Fan-Tastic® Vent with Rain Sensor with Hardwood Louvered Cover in Kitchen, Bathroom and Enclosed Stool Room

Girard® Entrance Door Awning with LED Lights, Slideout Covers and Power Window Awnings

Girard® Package-Two Nova Side Awnings with Window Sensor, Remote Control and LED Lights

One-Piece Tinted Windshield

Driver Side Power Window

OPTIONS

Kitchen Window

CHASSIS FEATURES

Air Leveling Control System

Alcoa Dura-Bright Aluminum Wheels

Automatic High Beam Headlights

Automatic Headlights On/Off

Electronic Chassis Information Center in Dash

Electronic Stability Control

Cummins Connected Diagnostic System

Cruise Control

Comfort Drive™ Steering with Power Column and Adjustable Control

Recessed Fuel Fills with Crossover to Fill from Either Side

Back-Up Alarm

Anti-Lock Braking System

Chassis Battery Disconnect

Push Button Engine Start

Glass Dash Instrument Panel

Heated Steering Wheel

OnGuard™ Collision Mitigation Adaptive Cruise System with Adj. Following Distance Control on Spartan® Chassis

Tire Pressure Displayed on Glass Dash

Memory Settings for Driver Seat Pedals, Steering Column and Mirrors

Auxiliary Air Brake Kit for Towed Vehicles

Mobileye® Lane Tracking

Mobileye® Displayed on Digital Dash via Xite Radio Interface on Spartan® Chassis

Mobileye® Speed Limit Sign Recognition and Dash Display

Power Tilt and Telescope VIP Smart Steering Wheel

Steering Wheel Nine Function Switch Pod in Center

Spartan® K3, Tag Axle, 605Hp

Blind Spot Detection



⋖

Ш





Valid Digital Glare Free Dash

Tank Dump Side Tilt Mode

Valor Generation 3 TPMS System

OPTIONS

Curt Spectrum Integrated Brake Control on Spartan Chassis

AIR CONDITIONING & HEATING

Three 15M Penguin™ Heat Pump Central Air Conditioners with Remote Control Thermostat

Oasis 85K BTU Dual Loop Heat with Continuous Hot Water

Dash Heater and Air Conditioner

Driver and Passenger Dash Overhead Ventilation System

Roof Air Conditioning Drainage System

Electric Radiant Heat Installed Below Main Floor Tile

ELECTRICAL FEATURES

12.5 kW Cummins Onan® Diesel Generator with Auto Changeover on Hydraulic Slideout Tray

25 Watt Solar Panel to Charge Chassis Battery

Two Lithium Ion Power Packs with Two Inverters In Heated Bay

50 Amp Electrical Service with Flexible Cord with Automatic Transfer Switch

Battery Disconnect Switch for House Battery

Two 3000 Watt True Sine Inverters

Emergency Engine Start Switch

Engine Block Heater

Exterior Security Lights

Mid-Ship Side Turn Signals

LED Lights Recessed in Ceiling and Underneath Overhead Cabinets

LED Lighting in Pull-Out Pantry, Kitchen and Bathroom Base Cabinets

Accent Lights in Feature Ceiling, Lambrequins, Kitchen, Bed Base, Fascia Trim and Under Dash

Reading Lights at Head of Bed-Dimmable with Adjustable Aim

Backlight Vanity Mirror in Floor Plans with Trough Sinks

Manually Operated Hold-To-Run Slideout Switch

Automatic Generator Start on Low Battery or Temperature Setting

Cable TV Connection

Interior Courtesy Lights

USB Outlet at Dash for Driver Use

110 Volt/USB Outlet at Head of Each Bunk Area*

KIB Touch Screen Interior Light and Shade Controls

Power Rewind Wheel with 50' Cord*

Secondary Multiple Touch Screen in Bedroom

Silverleaf® Multiplex Electrical Wiring System

Solar Prep with Six Gauge Wire from Roof to House Battery Compartment

Spare Fuses in Chassis and House Fuse Panels

LED Lights in Exterior Storage Compartments on Automatic Switches

LED Lights Installed Below Under Door Side Slideouts

Exterior LED Accent Lights Below Perimeter Of Unit

Exterior LED Accent Lights Above Rear Tow Guard

Rear Hitch Docking Light

LED Docking Lights with Stainless Steel Trim

Wireless Charging Mat Built into Passenger Console

High Power USB Charger at Dinette and Bedroom Night Stand

Wireless Charging Mat in Dash and Nightstands Countertops

Pop-Up Electrical Recepts Integrated into Kitchen Countertop

Dash Radio, Cameras and Monitors to Power-Up from both House Batteries and Ignition

OPTIONS

Four Flexible 110 Watt Solar Panels on Roof

30 Amp/120 Volt Cord Connection for Stacker Trailer

LED Strip Lighting Installed Under Off Door Side Slideouts

Roof Mounted Spot Light

PLUMBING & BATH FEATURES

Demand Water System

Sewage and Grey Holding-Tank Rinse

Dometic® Concerto Electric Flush or Macerator China Bowl Stool*

Full Tiled Shower Walls and Floor

Fold-Down Shower Seat

Assist Handle in Each Shower

Exterior Convenience Station-Hot and Cold Water, and Towel Dispenser

Auto Fill for Fresh Water Tank

Bladder Tank for Water Pump System

Power Water Hose Reel

Power Dump Valves for Holding Tanks

Agua Miser® Shower System

ManaBloc Plumbing System

UV/Carbon Filter Drinking Water Purifier with Dedicated Kitchen Faucet

RV Sanicon Turbo System

INTERIOR FEATURES

Designer Feature Ceiling and Cathedral Ceiling with Added Height on Rear Bath Floor Plans*

Tile Floor in Kitchen, Bathroom, Bedroom and Living Area

Auto Motion Power Shades and Lambreguins

Auto Motion Power Shades for Windshield and Driver and Passenger Side Windows

Flush Handles on Swinging Bath Doors

Maximized Shoe Storage Shelves Recessed into Rear of Wardrobe*

Interior Assist Handle at Main Entry Door

Down Alternative Fitted Bedspread with Accent Pillows

Leather Window Blind System in Bedroom

Safe Located in Bedroom Wardrobe

Wastebasket in Kitchen Base Under Sink

CABINETS & FURNITURE

Tuscan Maple Hardwood Cabinets with Slab Doors and Suede Finish

Concealed Hinges on Cabinet Doors

Super Polished Solid Quartz Countertop in Kitchen with Farmhouse Sink

Super Polished Quartz Countertop in Bathroom and Bedroom

Super Polished Quartz Countertop with Trough Sinks in Master Bathroom

Lifts on Bed Top

Passenger Seat Work Station

Pull-Out Pantry Shelves with Travel Lock System*

Pantry Electric Door Travel Lock System

Pantry with Space for Serving Trays/Bakeware

Drawers with Dove Tail Sides with Self-Closing Full Extension Ball Bearing Guides

Soft-Close Cabinet Door Hinges with Dual Magnetic Latches

European Style Cabinetry

Euro Booth Dinette with Two Table Leaves and Two Folding Chairs*

Power Comfort Lounge Sofa*

Visionary V2 Trifold Sleeper Sofa with Memory Foam Mattress*

Leather Sofa and Driver and Passenger Seats with Integrated Seatbelts

Driver Seat with Vibrator for Haptic Feedback

Heated and Cooled Front Seats with Power-Lumbar, Recline, and Footrest

Massage Feature Added to Driver and Passenger Seats

Cedar Paneling in Bedroom Wardrobe*

Extended Rotation Concealed Hinge for Washer and Dryer Cabinet Door

Sleep Number® R5 Radius Corner Air Mattress

Mesh Cell Phone Holder at Each Bunk Bed*

Full Height Wardrobes Beside Lav*

Molded Silverware Divider Tray

OPTIONS

Mink Rift Oak Hardwood Cabinets with Slab Doors-Diamond Gloss or Suede Finish

Modesto Rift Oak Hardwood Cabinets with Slab Doors-Diamond Gloss or Suede Finish

Stratus Rift Oak Hardwood Cabinets with Slab Doors-Diamond Gloss or Suede Finish

Tuscan Maple Hardwood Cabinets with Slab Doors-Diamond Gloss Finish

42" Euro Booth Dinette with Two Folding Chairs

44" Extenda Powered Booth Dinette

75" U-Dinette with Powered Adjustable Table

U-Dinette with Power Adjusted Table

Combination Desk/Dinette with Buffet Table, Two Fixed and Two Folding Chairs

Convertible Dinette with Two Fixed and Two Folding Chairs that Face to Window

Two Recliners with Lampstand and Reading Lights

Passenger Seat Queen Size with Standard Features

Overhead Cabinet Above Dinette

Overhead Cabinet in Dinette/Living Room Slideout

Overhead Cabinet at Head of Bed

Powered Theater Seating 84"

One Ottoman*

Fireplace in Bedroom

APPLIANCES & ACCESSORIES

Stainless Steel Viking® Convection Microwave

Air Horns

Viking® Stainless Steel 22 Cf Refrigerator with 36" French Door and Internal Ice Maker

Whirlpool® Two-Piece Stacked Washer and 220 Volt Dryer

Dometic® 2.47 Cf Freezer on Pull-Out Tray in Exterior Compartment

Central Vacuum with Tool Kit

All Electric Cooktop with Wolf Induction

Fisher Paykel® Dishwasher with Wood Panel Front

OPTIONS

Beverage Center with Wine Cooler and Stemware Rack*

Wolf Coffee Maker*





AUDIO, VIDEO & ACCESSORIES

Samsung® 55" 8K QLED TV in Living Area

Samsung® 50" 4K QLED TV in Bedroom

Samsung® 43" 4K QLED TV in Front Overhead

Exterior 43" Samsung® 4K QLED TV in Sidewall and S.S. Storage Rack in Storage Compartment

Bose® 500 Subwoofer

Bose® 900 Sound Touch in Living Room

Bose® Bedroom Speaker

Doorbell/Camera System at Entrance Door Connected to Remote App

Internet Connectivity for Remote Access to Motorhome

Remote Internet Camera Access to Support Live Video Streaming

Extra Monitor on Passenger Side

Samsung® Tablet with Control of AV Equipment, Lights, Shades, Keyless Entry and Silverleaf® App

Winegard Rayzar Automatic Digital TV Antenna

Satellite Dish Prep on Roof

Radio Sirius® XM Capability with Antenna (Does not include monthly subscription)

Cat 6 TV Cables

Harman Infinity Audio Cockpit Sound System

Infrared Repeater System to Operate Audio/Visual Components

WiFi System Everest with Aspen Interior Router

Xite HD 360 Camera System with Predictive Grid Lines and Tri-View Rear Camera

Xite Dash Radio with Apple CarPlay, 10" Dual Monitor with Nav-N-Go Navigation System

10 Bc Fire Extinguisher, Smoke Detector, and Carbon Monoxide Detector

Two 19" Skyworth TV/DVD Monitors-One at Each Bunk*

OPTIONS

Security System

Universal Toll Module

Rear Camera (2) Prep for Use with Stacker Trailer

Winegard Automatic Open Face Satellite Dish-for DISH HD and Bell HD TV


Winegard Automatic Open Face SWM Satellite Dish-for DIRECTV Std/HD and In-Motion-for DIRECTV Std. DISH Std/HD

Winegard Automatic Open Face Satellite Dish and Winegard In-Motion-for DISH Network

Winegard Automatic Open Face SWM Satellite Dish-for DIRECTV

Winegard In-Motion Dome Satellite Dish-for DISH Std/HD, DIRECTV Std. and Bell Canada







FEATURES





A. ROOF

Fiberglass Roof

Batten Insulation

A/C Ducting

16" on Center Aluminum Rafter Framing

Kraft Paper Vapor Barrier

5/8" Bead Foam

3/16" Panel

Padded Vinyl Overlay

B. SIDEWALL

Interior Wall Panel

5/8" Bead Foam

Kraft Paper Vapor Barrier

Batten Insulation

Composite One-Piece Gelcoat Exterior Sidewall

Aluminum Framing

C. FLOOR

Carpet/Tile

Carpet Padding

5/8" Floor Decking

Batten Insulation

Polyethylene Moisture Barrier

D. EXTERIOR

15M Penguin™ Heat Pump Central Air Conditioner

One-Piece Bonded Windshield

Coated Aluminum Wheels

Frameless, Double-Pane, Tinted Safety Glass Windows

Side-Hinged Baggage Doors with Optional Pull-Out Tray



THE NEWMAR CUSTOMER EXPERIENCE

The Newmar difference goes beyond our industry-leading motor coaches to provide you with an unrivaled ownership experience.



QUALITY FROM THE START

Every Newmar is crafted one at a time by folks who have spent an average of eight years building them. And each coach we assemble must undergo more than 1,000 tests and checks before ever leaving our factory.



FRIENDS FOR LIFE

Meet fellow owners through the Newmar Kountry Klub, a top social club for RV travelers that hosts rallies and other special events throughout the U.S. and Canada.



CAREFULLY SELECTED DEALERS

We view our dealership network in terms of quality, not quantity. Each of our dealers acts as a partner in our shared mission to exceed your highest of expectations, for an ownership experience that's second to none from day one.



SEAMLESS SERVICE

When you join the Newmar family, we pair you with a dedicated service specialist with expert knowledge of your exact coach. Our service specialists guarantee dealer warranty authorizations within four business hours and ship all in-stock parts the same day, free of charge.



EVERYTHING IN ONE PLACE

As a Newmar owner, you'll find resources specific to your coach through Newgle, an easy-to-use knowledge base that houses everything from user guides to technical support documents.



ROCK-SOLID PROTECTION

All models include a one-year/unlimited mileage limited warranty and a five-year, non-transferable structural warranty that covers your coach's superstructure in the event it fails to perform. Ask your Newmar dealer for more details.

OUR PARTNERS

Newmar Quality Begins with the Company We Keep

You deserve class-leading performance from names you can trust. That's why we only work with suppliers dedicated to providing our customers with unrivaled quality, comfort, and support.



BASF

The Coatings division of BASF is a global expert in the development and production of innovative and sustainable OEM and refinish coatings that deliver solutions beyond your imagination.



INDUSTRIAL FINISHES

Industrial Finishes has supported RV manufacturers for over four decades. The Industrial Finishes paint process delivers uncompromising quality, providing your coach with a true "Masterpiece" finish.



Driven By You

FREIGHTLINER CUSTOM CHASSIS

Freightliner® Custom Chassis Corp. (FCCC) is renowned for delivering the industry's best ownership experience through exceptional 24/7 factory-direct support, exceptional ride and handling, and developing high-performance innovations such as DRIVETECH. It's the only RV driving system that prioritizes safety and automotive luxury by putting every command at your fingertips.



At RiverPark, we proudly represent the leading brands in consumer electronics—brands you know and trust to provide exceptional quality and innovative technology. Newmar features Samsung's incredible 4K TVs, Xite Infotainment systems featuring Nav-N-Go Navigation, Bose® soundbars, and JBL and Infinity premium audio. Step into a 2023 Newmar and experience dazzling audio and video performance throughout the coach.



SPARTAN MOTORS

Spartan® Motors is an American company with over 30 years of experience designing and manufacturing the premier motorhome chassis, which provides superior performance, exceptional safety ratings, and industry-leading technology.



WHEN YOU KNOW THE DIFFERENCESM