



# Enjoy an Upgrade

When we launched our Super C models, we didn't come into the segment lightly. The Supreme Aire immediately shot to the top, with luxurious appointments and innovations that you simply couldn't find on other Super C coaches. In 2022, the Supreme Aire is even better, with improvements made throughout the coach. There's one sure way to upgrade your stay wherever you are, and the Supreme Aire is it.





## **Enjoy Your Stay**

Give your travels an immediate upgrade with the 2022

Supreme Aire. No matter where you're traveling—from the mountains to the beaches to anywhere in between—the Supreme Aire offers you the ultimate in luxury in a Super Class C format. It's available in five floor plans, including a 45-foot model with bunk beds that's new for 2022. Every Supreme Aire comes on a Freightliner® M-2 112 chassis and is powered by a hefty 505 HP Detroit Diesel engine, which also offers 1850 lb./ft. of torque.

Avalon full-paint Masterpiece Finish™

# Quaint but Impressive

You'll find stylish appointments throughout the living space of the Supreme Aire. Several furniture options are available, from a jackknife sofa and dinette to theater seating, two ottomans, and more. A retractable Samsung® 4K LED TV and a Bluetooth® compatible Bose® soundbar with a subwoofer give you plenty of entertainment. And to make sure you stay comfortable no matter where you roam, you can add a set of three Penguin™ heat pump air conditioners. The skylight above the cockpit lets warm light flood the entire living space—and there's a power shade for when you need a little less of it.





## The Lap of Luxury

Half of the fun of traveling is getting there, and it's even better in the 2022 Supreme Aire. It offers the industry's only full air-ride cab, and both captain's chairs are bigger and plusher this year—plus there's a stylish new steering wheel. There's also a new 9" Xite dash monitor system that features a Nav-N-Go navigation system.

Nav-N-Go uses the coach's dimensions to plan the best route to navigate. There's also a custom-tuned JBL audio system to deliver crystal clear sound while you're driving. For extra safety, a tri-view rearview camera system lets you see clearly, and you'll also find a standard in-coach Wi-Fi solution to help you stay connected.



# Better than Room Service

Enjoy high class cooking in the galley. Standard appliances include a recessed two-burner induction cooktop—with a cover for additional countertop space—a 30" stainless steel convection microwave, and a Whirlpool® refrigerator. You can upgrade to a stainless steel dishwasher in a drawer, as well.


There's loads of space in the pantry, and the custom hardwood cabinets feature self-closing drawers and doors with soft-close hinges. Add the optional kitchen window for even more natural light.





## Drift Off

At the center of the Supreme Aire's master suite is a king-size bed, topped with either a plush pillow top mattress or an optional Sleep Number® mattress. The nightstands that flank the bed come with charging ports for your devices, and there are adjustable reading lights positioned at the head of the bed. Across from the foot of the bed is a mounted Samsung® LED TV. Depending on your floor plan, you may have a large dresser with several storage drawers and a wardrobe with sliding doors, or two hanging wardrobes and dresser with additional storage space for clothes, bedding, linens, or whatever you need. Even more, a Splendide® stacked washer and dryer come standard this year.





## Stylish Spa

The bathroom of the Supreme Aire is easy to personalize and make your own. Every bathroom is spacious, and shower options include a 36" radius shower or a 40" x 32" rectangular shower, which includes a fold-down seat. Both are equipped with an Aqua Miser® shower system and tiled walls and hand-laid tile backsplash. On floor plan 4575, a large double vanity accommodates space for two, and features undermount sinks in polished countertops. Some floor plans include a mid-ship half-bathroom as well.





## Get Up and Go

Every Supreme Aire features the industry-exclusive full-paint Masterpiece Finish™, plus a Girard® awning package. Add optional solar panels to take your coach off-the-grid. In the back you'll find pass-through basement storage, an industryfirst innovation that Newmar included when we launched our Super C lineup. It means plenty of storage space and easy access to all of yoru gear. You can add an optional outdoor entertainment center that includes a Samsung® 4K LED TV and soundbar. There are also remote-controlled convex mirrors with defrost, chrome power baggage door locks, and a 12.5 kW Cummins diesel generator. And new for 2022 is an app that allows you to control many of the coach's functions from your mobile device.

## **EXTERIORS**



AVALON EXTERIOR

Awning Color: Charcoal Tweed



BECKFORD EXTERIOR

Awning Color: Charcoal Tweed



HAMDEN EXTERIOR

Awning Color: Linen Tweed



IBIS EXTERIOR

Awning Color: Charcoal Tweed

## INTERIOR DÉCORS



AVALON INTERIOR

a. Furniture/Fabric b. Flooring c. Counter Top



HAMDEN INTERIOR

a. Furniture/Fabric b. Flooring c. Counter Top



**BECKFORD INTERIOR** 

a. Furniture/Fabric b. Flooring c. Counter Top



IBIS INTERIOR

a. Furniture/Fabric b. Flooring c. Counter Top









\*Available in High Gloss or Matte Finish

## SUPREME AIRE FLOOR PLANS

Length: 41' 02"

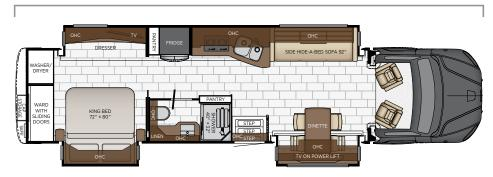


4051

Length	41' 02"
Width	101.5"
App. Overall Height	13' 02"
Interior Width	95.5"
Interior Height	83"

Grey Tank	60 gal.
Sewage Tank	40 gal.
Water Tank	150 gal.
Furnace	50,000 btu

Length: 41' 02"



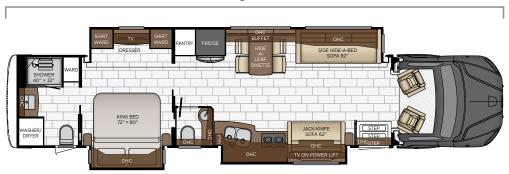
4061

Length	41' 02"
Width	101.5"
App. Overall Height	13' 02"
Interior Width	95.5"
Interior Height	83"
-	

Grey Tank	60 gal.
Sewage Tank	40 gal.
Water Tank	150 gal.
Furnace	50,000 btu

## SUPREME AIRE FLOOR PLANS

Length: 44' 11"



4573

Length	44' 11"
Width	101.5"
App. Overall Height	13' 02"
Interior Width	95.5"
Interior Height	83"

Grey Tank	60 gal.
Sewage Tank	40 gal.
Water Tank	150 gal.
Furnace	50,000 btu

Length: 44' 11" Length: 44' 11"



4575

Length	44' 11"
Width	101.5"
App. Overall Height	13' 02"
Interior Width	95.5"
Interior Height	83"

Grey Tank	60 gal.
Sewage Tank	40 gal.
Water Tank	150 gal.
Furnace	50,000 btu



4590

Length	44' 11"
Width	101.5"
App. Overall Height	13' 02"
Interior Width	95.5"
Interior Height	83"

Grey Tank	60 gal.
Sewage Tank	40 gal.
Water Tank	150 gal.
Furnace	50,000 btu



## QUALITY YOU CAN FEEL

Like a fine home, the 2022 Supreme Aire is framed 16 inches on center, and is covered by a fiberglass roof with walkable decking and an integrated gutter rail.

FLOOR PLAN	ENGINE HP	AXLE RATIO	FUEL CAP.	WHEEL BASE	FRONT GAWR	REAR GAWR	TAG GAWR	GVWR	GCWR	APP. UVW	APP. NCC
4051	505	3.91	100 gal.	285+TA	18000 lb.	20000 lb.	20000 lb.	58000 lb.	72000 lb.	40500 lb.	17500 lb.
4061	505	3.91	100 gal.	285+TA	18000 lb.	20000 lb.	20000 lb.	58000 lb.	72000 lb.	42500 lb.	15500 lb.
4573	505	3.91	100 gal.	309+TA	18000 lb.	20000 lb.	20000 lb.	58000 lb.	72000 lb.	43500 lb.	14500 lb.
4575	505	3.91	100 gal.	309+TA	18000 lb.	20000 lb.	20000 lb.	58000 lb.	72000 lb.	43300 lb.	14700 lb.
4590	505	3.91	100 gal.	309+TA	18000 lb.	20000 lb.	20000 lb.	58000 lb.	72000 lb.	43100 lb.	14900 lb.

#### The content in our literature depicts and describes products that are subject to change. For the most recent images and information, please visit NewmarCorp.com.

Lengths, heights, widths, and dry weights are approximate. Weight will vary based on optional equipment added to the above base weight.

GAWR: Gross Axle Weight Rating is the maximum permissible weight for an axle.

**GVWR:** Gross Vehicle Weight Rating is the maximum permissible weight for a fully loaded motor coach.

**GCWR:** Gross Combination Weight Rating is the value specified by the manufacturer of the vehicle as the maximum allowable loaded weight of this motor coach and any towed trailer or towed vehicle.

**UVW:** Unloaded Vehicle Weight is the weight of this motor coach as built at the factory with full fuel, engine oil, and coolants. Does not include cargo, fresh water, propane gas, or dealer-installed accessories.

**NCC:** Net Carrying Capacity is the maximum weight of all occupants, including the driver, personal belongings, food, fresh water, waste water, propane gas, tools, tongue weight of towed vehicle, dealer-installed accessories, etc., that can be carried by the motor coach.

Specifications supplied by the chassis manufacturer.

#### Supreme Aire R-Values:

Roof R-Value = 24

Sidewall R-Value = 11

Floor R-Value = 16

Basement R-Value = 4

## FEATURES AND OPTIONS



## **EXTERIOR**



#### **EXTERIOR FEATURES**

Exterior Masterpiece Finish™ Full Painted Graphics with Cut and Buff and Beta Fusion Protection on Front Cap

Lighted Newmar Badge in Front Cap

Chrome Power Baggage Door Locks, Keyless Entry Door with Touch Pad and Door Bell

Convex Exterior Mirrors with Defrost and Remote Control

Automatic Triple Entrance Door Step-Hydraulic

Assist Handle at Entrance Door

Mud Flaps

Rear Protective Tow Guard with Stainless Steel Newmar Name Cutout

Undercoating

Hydraulic Leveling Jacks

Stainless Steel Exterior Trim Pieces and Entrance Door Kick Panel

Hammock Backer

Storage Bins in Pegboard Compartment

Power Lock Cockpit Doors

Rear Cap Storage

**OPTIONS** 

Patio Hammock Package Specify 1 or 2

Storage Tray 39" X 56" Non-Power Location-Bay 6

Storage Tray 39" X 56" Non-Power Location-Bay 5

Stainless Steel Trim Kit for Exterior Compartment Doors

Flagpole Bracket

#### **CONSTRUCTION FEATURES**

Fiberglass Roof and Integrated Gutter Rail

Gelcoated Fiberglass Exterior Sidewalls, Front and Rear Caps

Aluminum-Frame Sidewalls and Roof Construction, 16" on Center

5/8" Foam Insulation Laminated in Sidewalls and Ceiling

Polar Pak R19 Batten Insulation on Roof

Automatic Lock Arms on Non Hydraulic Slideout Rooms-Paddle Style

Egress Door with Ladder System\*

HWH Flat Floor Slide

### MECHANICAL & ELECTRICAL







#### WINDOWS, AWNINGS, & VENTS

Frameless Double-Pane Tinted Safety-Glass Windows

Fan-Tastic® Vent with Rain Sensor in Kitchen, Bathroom and Enclosed Stool Room

Hardwood Louvered Cover on Fan-Tastic® Vent in Kitchen

Sky Window in Cockpit with Power Shade

Skylight Above Shower\*

Girard® Package-Two Nova Side Awnings, Slideout Covers and Power Window Awnings

Driver and Passenger Power Window

**OPTIONS** 

Kitchen Window

**Bunk Windows** 

#### **CHASSIS FEATURES**

100 Gallon Fuel Capacity

30K Rear Hitch for Towing-Includes Draw Bar with 2-5/16" Ball

Aluminum Wheels

Anti-Lock Braking System

Chassis Battery Disconnect

Electronic Stability Control

Cruise Control

OnGuard™ Collision Mitigation Adaptive Cruise System

Standard M-2 112 Chassis Detroit DD13-505 Engine 311" Wheel Base

Standard M-2 112 Chassis Detroit DD13-505 Engine 335" Wheel Base

Tandem Rear Drive Axles

Tire Pressure Monitoring System

#### AIR CONDITIONING & HEATING

Two 15M Penguin™ Heat Pump Air Conditioners with Remote Control Thermostat on 40'

Three 15M Penguin™ Heat Pump Air Conditioners with Remote Control Thermostat on 45'

Chinook Dual Loop Heat with Continuous Hot Water

Dash Heater and Air Conditioner

Wall-Mounted Sensors for Heating and Air Conditioning

Roof Air Conditioning Drainage System

Electric Radiant Heat Installed Below Main Floor Tile

#### **ELECTRICAL FEATURES**

12.5kW Cummins Onan® Diesel Generator

50 Amp Electrical Service with Flexible Cord with Automatic Transfer Switch

Eight 6-Volt AGM House Batteries

Battery Disconnect Switch for House Battery

10 Watt Solar Panel to Charge Chassis Battery

3000 Watt True Sine Inverter

12 Volt Auxiliary Receptacle on Dashboard

Integrated Block Heater

Energy Management System

Exterior Security Lights

Midship Side Turn Signals

LED Lights Recessed in Ceiling and Underneath Overhead Cabinets

Accent Lights in Feature Ceiling, Slideout Fascia Trim and Lambrequins

LED Lighting in Pull-Out Pantry, Kitchen and Bathroom Base Cabinets

LED Lights in Exterior Storage Compartments on Automatic Switches

LED Lights Installed Under Door Side Slideouts

Lights in Wardrobes

Manually Operated Hold-To-Run Slideout Switch

Automatic Generator Start on Low Battery or Temperature Setting

Cable TV Connection

Interior Courtesy Lights

USB Charger at Dinette and Bedroom Nightstand

USB Outlet at for Driver Use

Power Rewind Wheel with 50' Cord

Recessed Docking Lights

KIB Touch Screen Interior Light and Shade Controls

Secondary Multiple Touch Screen in Bedroom

Silverleaf® Multiplex Electrical Wiring System

Solar Prep with Six Gauge Wire from the Roof House Battery Compartment

Spare Fuses in Chassis and House Fuse Panels

110 Volt Recept in Bed Overhead with Two Pass-Through Ports

110 Volt/USB Outlet at Head of Each Bunk\*

Transfer Switch with Surge Protector

Reading Lights at Head of Bed-Dimmable with Adjustable Aim

Multiplex Lighting Control System with LCD Display Touchscreen

**OPTIONS** 

LED Strip Lighting Installed Under Off Door Side Slideouts

Four Flexible 100 Watt Solar Panels on Roof

#### **PLUMBING & BATH FEATURES**

Demand Water System

Sewage Holding-Tank Rinse

Dometic® 321 China Bowl Stool or Macerator Stool\*

Aqua Miser® Shower System

Tiled Shower Walls with Glass Door

Fold Down Shower Seat

Water Filter for Entire Unit

Exterior Shower

Auto Fill for Fresh Water Tank

Power Water Hose Reel

12 Volt Dump Valves

150 Gallon Fresh Water Tank

Grey Holding Tank Rinse

**OPTIONS** 

Assist Handle in Each Shower

RV Sanicon Turbo System

Hot Water Line Run to Front ODS Storage Bay



### **ENTERTAINMENT**



#### INTERIOR FEATURES

Tile Floor in Kitchen, Bathroom, Bedroom and Living Areas

Auto Motion Power Shades and Lambrequins

Interior Assist Handle at Main Entry Door

Fitted Non-Quilted Bedspread with Accent Pillows

Safe Located in Bedroom Wardrobe

Wastebasket in Kitchen Base Under Sink

Shoe Storage Shelves Recessed in Rear Cap of Wardrobe\*

Flush Handles on Swinging Bath Doors

Hardwood Raised Panel Interior Passage Doors

Padded Vinyl Ceiling with Designer Feature Ceiling

Power Stepwell Cover

#### **CABINETS & FURNITURE**

Bermuda Glazed Maple Hardwood Cabinets with Raised Panel Doors-Matte Finish

Air Ride Driver/Passenger Seats with 12v Lumbar

Concealed Hinges on Cabinet Doors

Super Polished Solid Surface Countertop in Kitchen with Under Mounted Stainless Steel Sink and Sink Covers

Super Polished Solid Surface Countertop in Bathroom and Bedroom

Lifts on Bed Top

Pullout Pantry Shelves\*

Push to Release Drawer Slides in Pantry

Soft-Close Side Hinge Cabinet Doors

Drawers with Dovetail Sides with Self Closing Full Extension Ball Bearing Guides

Villa Furniture

Plush Pillow Top Mattress

Cedar Paneling in Bedroom Wardrobe

Extended Rotation Concealed Hinge for Washer/Drver Cabinet Door

Mesh Cell Phone Holder at Each Bunk Bed<sup>3</sup>

Molded Silverware Divider Tray

**OPTIONS** 

Toffee Glazed Maple Hardwood Cabinets with Raised Panel Doors with Matte or High Glass Finish

Bermuda Glazed Maple Hardwood Cabinets with Raised Panel Doors-High Gloss

Glacier Glazed Maple Cabinets with Raised Panel Doors-High Gloss or Matte Finish

Sable Maple Hardwood Cabinets with Raised Panel Doors-High Gloss or Matte Finish

Sleep Number® R5 Radius Corner Air Mattress

Combination Desk/Dinette with Buffet Table, Two Fixed/Two Folding Chairs

Power Incline Retracting Bed Base with Sleep Number® R5 Air Mattress\*

Power Incline Head-of-Bed with Sleep Number® R5 Air Mattress

Euro Booth Dinette with Two Table Leaves and Two Folding Chairs

Euro Booth Dinette 75" with Two Table Leaves, Two Folding Chairs and Two Recliners

Euro Booth/Hide-A-Bed Combo 167" with Two Table Leaves and Two Folding Chairs

Two Recliners with Lampstand and Reading Lights

Two Recliners with Reading Lights

Jackkinfe Sofa

Two Ottomans\*

Powered Theater Seating 74" with Reading Lights and Lighted Cup Holders

#### **APPLIANCES & ACCESSORIES**

Stainless Steel 30" Convection Microwave with Recessed Two Burner Induction Cooktop

Air Horns

Whirlpool® 19.7 Refrigerator

Splendide® Two-Piece Stacked Washer/Dryer

All Electric Flush Mount Induction Cooktop and Cover of Matching Countertop Material

Central Vacuum with Tool Kit

OPTIONS

Dishwasher in Drawer with Stainless Steel Front Located Below Cooktop

#### **AUDIO, VIDEO & ACCESSORIES**

Samsung® LED TV in Living and Bedroom Areas\* (TV Sizes Vary Per Floor Plan)

Samsung® 50" 4K LED TV on Televator in Living Area\*

Bose® 700 Sound Touch Soundbar

Xite Dash Radio, 9" Single Monitor with Nav-N-Go Navigation

Winegard Rayzar Automatic Digital TV Antenna

Satellite Dish Prep on Roof

Two Bedroom Radio Speakers

TV Jack and 110 Volt Recept in Door Side Exterior Storage Compartment

Cat 6 TV Cables

CB Prep with Antenna

Infra Red Repeater System to Operate Audio/Visual Components

WiFi Ranger Tenton/Poplar LTE

10 Bc Fire Extinguisher, Smoke, Propane and Carbon Monoxide Detectors

Bose® 500 Subwoofer

Remote Navigation Programming Via SD Card\*

Xite Triview Rear View Camera

Lighted Newmar Badge in Front Cap

HD 360 Camera System

**OPTIONS** 

Sirius® Satellite Radio Capability with Antenna (Does Not Include Monthly Subscription)

Exterior Entertainment Center in Sidewall with Samsung® 43" 4K LED TV with Soundbar

Exterior Entertainment Center in Storage Compartment with Samsung® 43" 4K LED TV and Bose® Soundhar

Winegard Automatic Open Face SWM Satellite Dish for DIRECTV STD/HD and In-Motion DIRECTV STD and DISH STD/HD

Winegard Automatic Open Face Satellite Dish for DISH HD and Bell HD TV

Winegard Automatic Open Face Satellite Dish for DISH and Winegard In-Motion for DISH Network

Winegard Automatic Open Face SWM Satellite Dish for DIRECTV STD/HD

Winegard In-Motion Dome Satellite Dish for DISH STD/HD, DIRECTV STD and Bell Canada  $\,$ 

WiFi Ranger Denali/Spruce LTE

Two-19" Skyworth TV/DVD Monitors at each Bunk\*

Rear Camera (2) Prep for Use with Stacker Trailer

WiFi Ranger Skypro LTE Cellular Router

Universal Toll Module

The content in our literature depicts and describes products that are subject to change. For the most recent images and information, please visit NewmarCorp.com.

<sup>\*</sup>Check with dealership on floor plan availability.

# The Newmar Customer Experience

The Newmar difference goes beyond our industry-leading motor coaches to provide you with an unrivaled ownership experience.



### QUALITY FROM THE START

Every Newmar is crafted one at a time by folks who have spent an average of eight years building them. And each coach we assemble must undergo more than 1,000 tests and checks before ever leaving our <u>factory</u>.



#### FRIENDS FOR LIFE

Meet fellow owners through the Newmar Kountry Klub, a top social club for RV travelers that hosts rallies and other special events throughout the U.S. and Canada.



#### CAREFULLY SELECTED DEALERS

We view our dealership network in terms of quality, not quantity.

Each of our dealers acts as a partner in our shared mission to exceed your highest of expectations, for an ownership experience that's second to none from day one.



#### **SEAMLESS SERVICE**

When you join the Newmar family, we pair you with a dedicated service specialist with expert knowledge of your exact coach. Available 24/7, our service specialists guarantee dealer warranty authorizations within four business hours and ship all in-stock parts the same day, free of charge.



### **EVERYTHING IN ONE PLACE**

As a Newmar owner, you'll find resources specific to your coach through Newgle, an easy-to-use knowledge base that houses everything from user guides to technical support documents.



#### **ROCK-SOLID PROTECTION**

All models include a one-year/unlimited mileage limited warranty and a five-year, non-transferable structural warranty that covers your coach's superstructure in the event it fails to perform.

Ask your Newmar dealer for more details.



## A. ROOF

Fiberglass Roof

Batten Insulation

A/C Ducting

16" on Center Aluminum Rafter Framing

Kraft Paper Vapor Barrier

5/8" Bead Foam

3/16" Panel

Padded Vinyl Overlay

## **B. SIDEWALL**

Interior Wall Panel

5/8" Bead Foam

Kraft Paper Vapor Barrier

Batten Insulation

Composite One-Piece

Gelcoat Exterior Sidewall

Aluminum Framing

## C. FLOOR

Tile

5/8" Floor Decking

Batten Insulation

16" on Center Wood Framing

Polyethylene Moisture Barrier

## D. EXTERIOR

15M Penguin<sup>™</sup> Heat Pump Central Air Conditioners

One-Piece Bonded Windshield

Coated Aluminum Wheels

Frameless, Double-Pane,

Tinted Safety Glass Windows

Side-Hinged Baggage Doors with Optional Pull-Out Tray

# **Our Partners**

Newmar Quality Begins with the Company We Keep

You deserve class-leading performance from names you can trust. That's why we only work with suppliers dedicated to providing our customers with unrivaled quality, comfort, and support.



We create chemistry

The Coatings division of BASF is a global expert in the development and production of innovative and sustainable OEM and refinish coatings that deliver solutions beyond your imagination.



### INDUSTRIAL FINISHES

Industrial Finishes has supported RV manufacturers for over four decades. The Industrial Finishes paint process delivers uncompromising quality, providing your coach with a true "Masterpiece" finish.



#### Driven By You

## **FREIGHTLINER CUSTOM CHASSIS**

Freightliner Custom Chassis Corp. (FCCC) is renowned for delivering the industry's best ownership experience through exceptional 24/7 factory-direct support, exceptional ride and handling, and developing high-performance innovations such as DRIVETECH. It's the only RV driving system that prioritizes safety and automotive luxury by putting every command at your fingertips.



At RiverPark, we proudly represent the leading brands in consumer electronics-brands you know and trust to provide exceptional quality and innovative technology. Newmar features Samsung's incredible 4K TVs, Xite Infotainment systems featuring Nav-N-Go Navigation, Bose soundbars, and JBL and Infinity premium audio. Step into a 2022 Newmar and experience dazzling audio and video performance throughout the coach.



### **SPARTAN MOTORS**

Spartan Motors is an American company with over 30 years of experience designing and manufacturing the premier motorhome chassis, which provides superior performance, exceptional safety ratings, and industry-leading technology.



When You Know the Difference.