



2003 Newmar Mountain Aire
CLASS A / DIESEL PUSHER







Mountain Aire Class A and Diesel Pusher FASCINATION

It's at the heart of the human spirit — a fascination for sunset panoramas and endless horizons. The Mountain Aire is our way of saying, "Follow your dreams." This exquisite coach builds on the heritage of Newmar innovation, surrounding its occupants in luxury. And, with the chassis and power options available in the Mountain Aire Diesel Pusher, you can take the high road — effortlessly, no matter if you're chasing your dreams or just catching up with family and friends.



Like what you see? Maybe you want to learn more about who we are — to discover more about what we mean by "Newmar Quality: A Way Of Life." At newmarcorp.com, you'll find the latest updates on individual model specifications, floorplans, special packages and more. You'll also find a wealth of resources to become more familiar with our heritage, our history and our innovations.









MOUNTAIN AIRE CLASS A / DIESEL PUSHER



Mountain aire Class a and Diesel Pusher ALLURE

A compelling, irresistible pull. That's the allure of the Mountain Aire. The Mountain Aire features four new exterior colors and full-paint graphics that blend stunning strokes of color into any setting you find along your journey. And, just beneath the elegant finish lies cavernous full-basement storage and easy accessibility to service compartments. The Mountain Aire is an alluring combination of Newmar innovation and artistry, captivating from any angle.

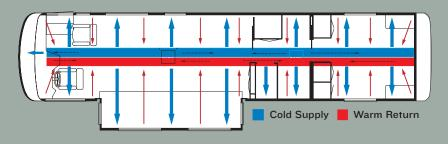


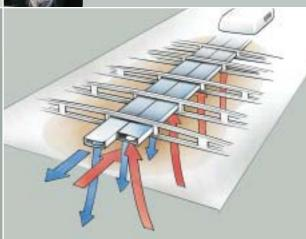




NEWMAR'S TRUE CENTRAL AIR SYSTEM —

Newmar's True Central Air utilizes not only full ducting for incoming cool air but also a separate fully ducted system to quickly and effectively remove warm air from every living area. True Central Air is standard on every Newmar.











Mountain Aire Class A SANCTUARY

To experience the interior of the Mountain Aire Class A is to experience serenity. At the request of customers, and in our pursuit of continuous innovation, the Mountain Aire Class A offers several new features. Among these are five new interior décor choices, the addition of Sony® flat-screen televisions, restyled decorative mirrors and glass, two-tone dash trim, a leather-wrapped steering wheel and new front privacy drapes. Several ergonomic enhancements have refined the interior even further. The Mountain Aire Class A is a unique blend of Newmar innovation and artistry, a sanctuary that surrounds you in luxury and exemplifies Newmar comfort.











Mountain aire Diesel Pusher ATTRACTION

The interior of the Mountain Aire Diesel Pusher invites you in, drawing you closer to experience its beauty and luxury. Numerous refinements have enhanced the Mountain Aire Diesel Pusher for 2003. Among these are five new interior décor choices, Sony® flat-screen televisions, new-style decorative mirrors and glass, burled wood dash trim and a uniquely redesigned Corian® countertop edge. And, with ergonomic enhancements like the adjustable throttle and brake pedals, and redesigned dash, the Mountain Aire Diesel Pusher is as much a pleasure to drive, as it is to call home.















PRIDE AND TRADITION

Maybe it's in the way Newmar employees take pride in their work and assume personal responsibility for each task they perform. Maybe it's because these talented individuals build each Newmar, from the American Star Travel Trailer up to the London Aire Coach, on the same assembly line. Maybe it's because Newmar's leadership believes real quality is not found on a chart but in a way of life.

There are several things that make a Newmar special. Just like individuals, the qualities we value most are the inner ones. We build our products to reflect this way of thinking. We believe outer beauty is only worthwhile if it reflects inner quality. We back this quality with a three-year/36,000-mile, bumper-to-bumper limited warranty, the Newmar Freedom Warranty. It's a commitment not only to our products, but also to our Newmar owners. And as with many other industry-changing innovations, Newmar was the first to offer this level of coverage, leaving the rest to follow suit. It's all about freedom — comprehensive coverage and the peace of mind that goes along with it. This is the essence of Newmar.




Décor

0 2 3 4 5


MA3-487/Grand Fern




MA3-488/Bisque



MA3-489/Iris Dusk



MA3-490/Italian Straw



MA3-491/Royal Blue

Personal Details ntain Rire



Seafoam Green/Class A

Autumnwood / Class A

Orchid Marble / Class A



Arctic Blue / Class A

Grand Fern/Diesel Pusher

Iris Dusk/Diesel Pusher



Bisque / Diesel Pusher

Royal Blue / Diesel Pusher

FULL PAINT

We pay close attention to details like surface preparation and facility cleanliness for maximum results, no matter if the job calls for a full custom paint scheme or one from our assortment of offerings. Our finishing technicians are skilled and experienced. The result is your Newmar receives an uncommonly uniform finish that is as durable as it is beautiful.

DÉCOR

(I) Class A carpet

(2) Diesel Pusher carpet

3 sofa

(4) accent I

(5) accent 2

With the range of fabrics, colors and textures available in Newmar's designs, you have a broad palette of self-expression. These elements work in harmony to create a unique experience that captivates and inspires. Newmar interiors are designed to delight your senses of sight and touch, and allow you to choose an interior as individual as you are.



BRINGING UP-TO-THE-MINUTE INFORMATION TO YOU AT THE SPEED OF LIFE, YOU'LL FIND:

- · Floorplans/Specifications
- New Interior / Exterior Colors
- Standard/Optional Equipment
- Newmar Photo Gallery
- Kountry Klub Information
- Factory Tour Experience



KONNECT

With so many impassioned Newmar owners out there, sharing the Newmar experience is only natural. We created the Kountry Klub to:

- Create an environment for friendship, fun, adventure and recreation
- Provide a forum and activities for all Newmar product owners to socialize as a group
- Streamline relations and communication between Newmar and Newmar owners

There are many benefits for our members to enjoy including the Klub magazine, rallies, caravans and special RV show events. Call 877-639-5582, or go to the Klub section of *newmarcorp.com* for details on our events calendar, Klub merchandise, Klub news and more!

EXPERIENCE THE NEWMAR FACTORY TOUR

If experience is a good teacher, let the Newmar Factory Tour experience teach you much. Feel the smooth contours of hand-finished countertops before they are set. Smell freshly sanded woods as cabinets are assembled. Take in the energy of motivated employees as they build each individual Newmar, on the same assembly line, with equal care and attention to detail. Consider yourself invited. Call 574-773-779I for reservations and more information.



Newmar Quality: A Way of Life

NEWMAR CORPORATION
355 N DELAWARE ST
PO BOX 30
NAPPANEE IN 46550-0030
574-773-7791 Fax 574-773-2895
www.newmarcorp.com

Newmar 2003

www.newmarcorp.com

Official Newmar Dealer:

Some features shown in our literature are optional. Colors and finishes are photographic representations and may appear differently when viewing actual materials. Prices, specifications and floorplans are subject to change at Newmar's discretion without prior written notice or obligation. Please see your dealer for actual samples and specifications. ©2002 Newmar Corporation. Printed in the U.S.A. (8/02)

Newmar Corporation 2003 Mountain Aire Class A & Diesel Pusher Specifications & Floorplans



2003 MOUNTAIN AIRE CLASS A

STANDARD FEATURES

MOTORIZED CHASSIS FEATURES

- · Cruise Control
- · Stainless Steel Wheel Simulators
- · Tilt Steering Wheel
- Workhorse W-22 Chassis

AIR CONDITIONING & HEATING

- Two 13,500 BTU Penguin Central Air Conditioners
- · LP Leak Detector
- Dash Heater and Air Conditioner High Output

APPLIANCES & ACCESSORIES

- 10 Gallon Gas/Electric Water Heater with Direct Spark Ignition
- · Spacesaver Microwave
- · Flat Screen Color TV in Dash Overhead
- · Flat Screen Color TV in Bedroom
- 3-Burner Range with Glass Oven Door and Electronic Ignition
- AM/FM Dash Radio with Compact Disc Player
- Dometic® 3862 Refrigerator (8 Cubic Foot)
- · Rear View Color Monitor System
- TV Antenna with Power Booster, One Exterior Jack, and Two Interior Jacks
- · VCR and TV Video Selector Switch
- · Cable TV Connection with RG 6 Coax
- Satellite Prep (Phone, TV Jack, and Recept)
- Trumpet Horn
- Speaker Switch System
- CB Antenna
- · Driving Lights
- · Interior Courtesy Lights
- TV Antenna Warning Light

CABINETS & FURNITURE

- Flexsteel® Leather/Vinyl Front Seats with Six-Way Power, Ergo Flex Arms, and Power Lumbar
- Flexsteel® Swivel Rocker Recliner
- · Flexsteel® Sofa
- · Drawers with Metal Guides
- Hidden Leaf Dinette Table with Two Fixed Chairs and Two Folding Chairs
- Oak Hardwood Cabinets with Raised Panel Double Arched Doors
- Corian® Countertop in Kitchen with Color Coordinated Edge and Acrylic Sink
- Corian® Countertop in Bathroom with Porcelain Lavatory

ELECTRICAL FEATURES

- Two-45 Amp Converters
- Battery Disconnect for House Batteries
- 6,500 Watt Generac® Generator with Remote Switch and Automatic Changeover
- 5 Watt Solar Panel to Charge Chassis Battery
- 50 Amp Electrical Service with Flexible Cord
- · Emergency Engine Start Switch
- Exterior Security Lights (One Installed on Each Side)
- Lights in Exterior Storage Compartments
- Daytime Headlight System
- Lights in Wardrobes
- Solar Prep, 10 Gauge Wire from Roof to Battery Compartment
- · ICC Light Flasher Switch

EXTERIOR FEATURES

- BriteTek® Roof with 7mm Decking
- Convex Exterior Mirrors with Remote Control and Defrost
- · Gel-Coated Fiberglass Exterior Sides
- Class 3, 5,000# Hitch
- · Roof Rack and Ladder
- Hydraulic Leveling Jacks with Touch Manual Control
- Fully Painted Exterior Graphics with Clear Coat Finish

INTERIOR FEATURES

- · Day/Night Pleated Window Shades and Lambrequins
- Padded Vinyl Ceiling
- · Simulated Plank Floor in Kitchen and Bath Areas
- Two Sink Covers
- Quilted Bedspread with Reverse Sham, Matching Bed Base, and Accent Pillow
- · Hardwood Window Sill
- Sun Shade on Driver and Passenger Side Windows

PLUMBING & BATH FEATURES

- Exterior Shower (Located on Off Door Side)
- · Monitor Panel
- Sewage Holding Tank Rinse
- SeaLand® 500+ China Stool
- Fiberglass Tub/Shower with Glass Shower Door
- Water Heater Bypass System
- Demand Water System with Aquajet® ES Pump

CONSTRUCTION FEATURES

 Aluminum Frame Sidewalls and Roof Construction, 16" On Center

- Roof R-Value Rating: 16
- Sidewall R-Value Rating: 11
- Floor R-Value Rating: 11

WINDOWS, AWNINGS, & VENTS

- Double Pane, Tinted Safety Glass Windows
- · Jalousie Window in Bedroom
- Automatic Double Entrance Door Step
- Power Vent in Bathroom with Wall Switch
- · Fan-Tastic® Vent with Rain Sensor in Kitchen Area
- Skylight in Bathroom
- A&E® 9000 Side Awning
- · Overhead Defrost System

OPTIONAL FEATURES

MOTORIZED CHASSIS FEATURES

· Polished Aluminum Wheels

APPLIANCES & ACCESSORIES

- 30" Convection Microwave with 3-Burner Cooktop (13 lbs.)
- Norcold® Four Door Refrigerator (45 lbs.)
- Dometic® 1062 Refrigerator (10 Cubic Foot, 37 lbs.)
- Dometic® 1292 Refrigerator (12 Cubic Foot, 132 lbs.)
- U-Line Icemaker

CABINETS & FURNITURE

- · Cherry Hardwood Cabinets
- · Pecan Maple Hardwood Cabinets
- Summer Maple Hardwood Cabinets

ELECTRICAL FEATURES

- 400 Watt Inverter for Dash TV (10 lbs.)
- Roof Mounted Spotlight (3 lbs.)
- 7.0 Onan® Generator

EXTERIOR FEATURES

- · Chrome Exterior Mirrors
- Front Protective Film

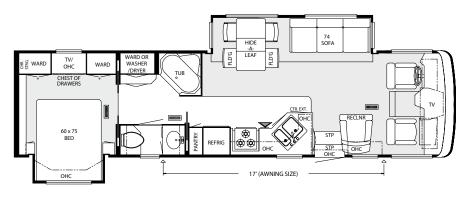
INTERIOR FEATURES

- Ceramic Floor Tile in Bath Area (75 lbs.)
- 12" Marble Look Floor Tile in Kitchen and Bath Areas

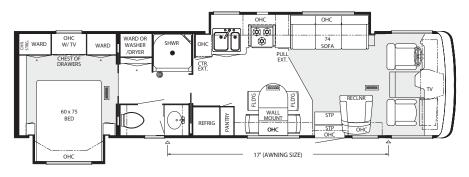
WINDOWS, AWNINGS, & VENTS

• Driver's Side Door with Power Window

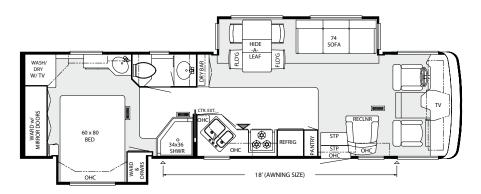
NEWMAR SPECIFICATIONS: 2003 MOUNTAIN AIRE CLASS A



2003 Mountain Aire Class A 3501



2003 Mountain Aire Class A 3502



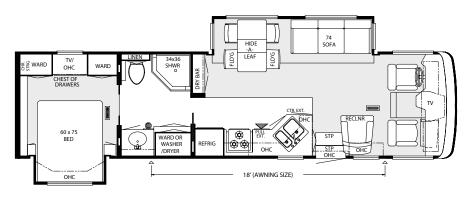
Model	MACA 3501		
APP. OVERALL LENGTH	35' 10"		
WIDTH	100		
APP. OVERALL HEIGHT	12' 1"		
INTERIOR WIDTH	94"		
INTERIOR HEIGHT	78"		
GREY	50		
SEWAGE	50		
WATER	75		
LP	32		
FURNACE	35,000		
WATER HEATER	10		

Model	MACA 3502			
APP. OVERALL LENGTH	35' 10"			
WIDTH	100			
APP. OVERALL HEIGHT	12' 1"			
INTERIOR WIDTH	94"			
INTERIOR HEIGHT	78"			
GREY	50			
SEWAGE	50			
WATER	75			
LP	32			
FURNACE	35,000			
WATER HEATER	10			

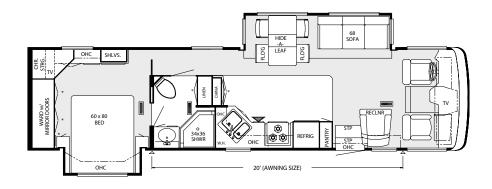
Model	MACA 3503		
APP. OVERALL LENGTH	35' 10"		
WIDTH	100		
APP. OVERALL HEIGHT	12' 1"		
INTERIOR WIDTH	94"		
INTERIOR HEIGHT	78"		
GREY	50		
SEWAGE	50		
WATER	75		
LP	32		
FURNACE	35,000		
WATER HEATER	10		

2003 Mountain Aire Class A 3503 9/17/02

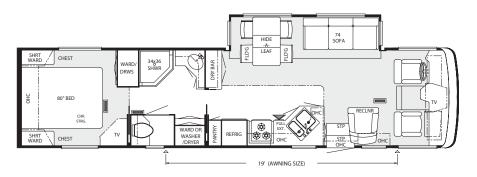
NEWMAR SPECIFICATIONS: 2003 MOUNTAIN AIRE CLASS A



2003 Mountain Aire Class A 3560



2003 Mountain Aire Class A 3651



Model	MACA 3560		
APP. OVERALL LENGTH	35' 10"		
WIDTH	100		
APP. OVERALL HEIGHT	12' 1"		
INTERIOR WIDTH	94"		
INTERIOR HEIGHT	78"		
GREY	50		
SEWAGE	50		
WATER	75		
LP	32		
FURNACE	35,000		
WATER HEATER	10		

Model	MACA 3651		
APP. OVERALL LENGTH	37' 2"		
WIDTH	100		
APP. OVERALL HEIGHT	12' 1"		
INTERIOR WIDTH	94"		
INTERIOR HEIGHT	78"		
GREY	50		
SEWAGE	50		
WATER	75		
LP	32		
FURNACE	42,000		
WATER HEATER	10		

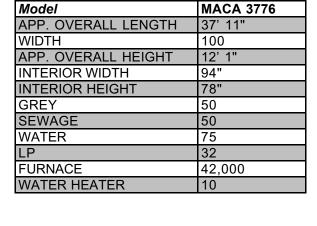
Model	MACA 3704
APP. OVERALL LENGTH	38' 1"
WIDTH	100
APP. OVERALL HEIGHT	12' 1"
INTERIOR WIDTH	94"
INTERIOR HEIGHT	78"
GREY	50
SEWAGE	50
WATER	75
LP	32
FURNACE	42,000
WATER HEATER	10

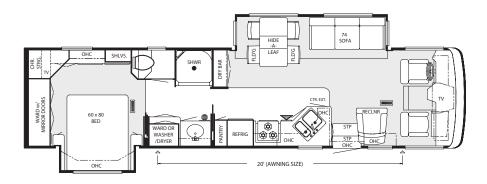
2003 Mountain Aire Class A 3704 9/17/02

NEWMAR SPECIFICATIONS: 2003 MOUNTAIN AIRE CLASS A



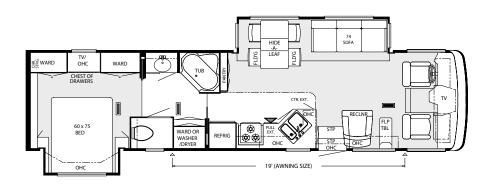
2003 Mountain Aire Class A 3776





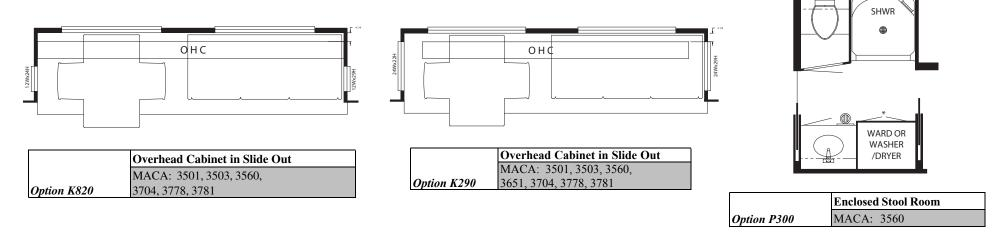
2003 Mountain Aire Class A 3778

Model	MACA 3778		
APP. OVERALL LENGTH	37' 11"		
WIDTH	100		
APP. OVERALL HEIGHT	12' 1"		
INTERIOR WIDTH	94"		
INTERIOR HEIGHT	78"		
GREY	50		
SEWAGE	50		
WATER	75		
LP	32		
FURNACE	42,000		
WATER HEATER	10		



Model	MACA 3781		
APP. OVERALL LENGTH	37' 11"		
WIDTH	100		
APP. OVERALL HEIGHT	12' 1"		
INTERIOR WIDTH	94"		
INTERIOR HEIGHT	78"		
GREY	50		
SEWAGE	50		
WATER	75		
LP	32		
FURNACE	42,000		
WATER HEATER	10		

FLOORPLAN OPTIONS: 2003 MOUNTAIN AIRE CLASS A



CHASSIS SPECIFICATIONS: 2003 MOUNTAIN AIRE CLASS A WORKHORSE CHASSIS INFORMATION

			ENGINE	AXLE	FUEL	WHEEL	*FRONT	*REAR			APP.	APP.
	NAME		HP	RATIO	CAP.	BASE	GAWR	GAWR	*GVWR	*GCWR	UVW	NCC
MA	CA	3501	340	5.38	75	228	8,500	14,500	22,000	26,000	18,736	3,264
MA	CA	3502	340	5.38	75	228	8,500	14,500	22,000	26,000	18,750	3,250
MA	CA	3503	340	5.38	75	228	8,500	14,500	22,000	26,000	18,885	3,115
MA	CA	3560	340	5.38	75	228	8,500	14,500	22,000	26,000	18,770	3,230
MA	CA	3651	340	5.38	75	242	8,500	14,500	22,000	26,000	19,225	2,775
MA	CA	3704	340	5.38	75	242	8,500	14,500	22,000	26,000	19,043	2,957
MA	CA	3776	340	5.38	75	242	8,500	14,500	22,000	26,000	19,280	2,720
MA	CA	3778	340	5.38	75	242	8,500	14,500	22,000	26,000	19,420	2,580
MA	CA	3781	340	5.38	75	242	8,500	14,500	22,000	26,000	19,300	2,700

Lengths, Heights, Widths, and Dry Weights are approximate. Weight will vary based on optional equipment added to the above base weight.

GAWR: Gross Axle Weight Rating is the maximum permissible weight for an axle.

GVWR: Gross Vehicle Weight Rating is the maximum permissible weight of a fully loaded motorhome.

GCWR: Gross Combination Weight Rating is the value specified by the manufacturer of the vehicle as the maximum allowable loaded weight of this motorhome and any towed trailer or towed vehicle.

UVW: Unloaded Vehicle Weight is the weight of this motorhome as built at the factory with full fuel, engine oil, and coolants. The UVW does not include cargo, fresh water, LP gas, or dealer installed accessories.

NCC: Net Carrying Capacity is the maximum weight of all occupants, including the driver, personal belongings, food, fresh water, waste water, LP gas, tools, tongue weight of towed vehicle, dealer installed accessories, etc., that can be carried by the motorhome.

^{*} Specifications supplied by chassis manufacturer.

2003 MOUNTAIN AIRE DIESEL PUSHER

STANDARD FEATURES

MOTORIZED CHASSIS FEATURES

- Cruise Control
- · Anti Lock Braking System
- · Tilt and Telescope Steering Wheel
- · Polished Aluminum Wheels
- Recessed Fuel Fills with Cross Over To Fill From Either Side
- · Freightliner Chassis
- · Adjustable Brake and Gas Pedals

AIR CONDITIONING & HEATING

- Two 15,000 BTU Penguin Heat Pump Central Air Conditioners
- LP Leak Detector
- · Dash Heater and Air Conditioner High Output

APPLIANCES & ACCESSORIES

- 10 Gallon Gas/Electric Water Heater with Direct Spark Ignition
- 30" Convection Microwave
- · Flat Screen Color TV in Dash Overhead
- · Flat Screen Color TV in Bedroom
- 3-Burner Recessed Cooktop with Electronic Ignition
- AM/FM Dash Radio with Combination Rear View Color Monitor System
- Remote 8 Disc CD Changer for Dash Radio
- Dometic® 1062 Refrigerator with Icemaker (10 Cubic Foot)
- TV Antenna with Power Booster, One Exterior Jack, and Two Interior Jacks
- VCR and TV Video Selector Switch
- · Cable TV Connection with RG 6 Coax
- Satellite Prep (Phone, TV Jack, and Recept)
- Washer/Dryer Prep for Compact Washer/Dryer
- · Air Horns
- Safe
- Speaker Switch System
- CB Antenna
- TV Antenna Warning Light
- · Driving Lights
- Interior Courtesy Lights

CABINETS & FURNITURE

- Flexsteel® Leather/Vinyl Front Seats with Eight-Way Power, Power Lumbar, and Heat
- Flexsteel® Leather/Vinyl Push Back Recliner with Ottoman
- · Flexsteel® Sofa
- · Drawers with Metal Guides
- Dinette Table with Corian® Insert Top and Four Chairs
- Oak Hardwood Cabinets with Raised Panel Double Arched Doors
- Corian® Countertop in Kitchen with Integrated Sink Bowls
- Corian® Lavatory Countertop in Bathroom with Integrated Bowl

ELECTRICAL FEATURES

- Two-45 Amp Converters
- Battery Disconnect for House Batteries
- 8.0 PowerTech® Diesel Quiet Series Generator on Slides with Automatic Changeover
- 5 Watt Solar Panel to Charge Chassis Battery
- 50 Amp Electrical Service with Flexible Cord
- · Emergency Engine Start Switch
- Exterior Security Lights (One Installed on Each Side)
- Lights in Exterior Storage Compartments
- · Daytime Headlight System
- Lights in Wardrobes
- · Solar Prep, Wire from Roof to Battery Compartment
- · ICC Light Flasher Switch
- Four 6 Volt House Batteries on Pull Out Tray
- · Recessed Docking Lights

EXTERIOR FEATURES

- BriteTek® Roof with 7mm Decking
- Convex Exterior Chrome Mirrors with Remote Control and Defrost
- · Gel-Coated Fiberglass Exterior Sides
- Class 5, 10,000# Hitch
- Hydraulic Leveling Jacks with Automatic Control and Air Dump
- Fully Painted Exterior Graphics with Clear Coat Finish

INTERIOR FEATURES

- Lined Day/Night Pleated Window Shades and Lambrequins
- · Padded Vinyl Ceiling
- Mood Lights Recessed in Ceiling
- Quilted Bedspread with Reverse Sham, Matching Bed Base, and Accent Pillow
- · Simulated Plank Floor in Kitchen and Bath Areas
- · Two Sink Covers
- Luxurious Pillow Top Mattress
- · Sun Shade on Driver and Passenger Side Windows

PLUMBING & BATH FEATURES

- Exterior Convenience Wash Station with Hot/Cold Water, Soap Dispenser, and Towel Dispenser
- Monitor Panel
- Sewage Holding Tank Rinse
- · Thetford® Aria Sculputured China Stool
- Fiberglass Tub/Shower with Glass Shower Door
- Water Heater Bypass System
- Demand Water System with Aquajet® ES Pump
- · Automatic Rewind Water Hose Reel
- Water Filter with Drink Dispenser at Kitchen Sink

CONSTRUCTION FEATURES

- Aluminum Frame Sidewalls and Roof Construction, 16" On Center
- Roof R-Value Rating: 16
- Sidewall R-Value Rating: 11
- Floor R-Value Rating: 12

WINDOWS, AWNINGS, & VENTS

- Double Pane, Tinted Safety Glass Windows
- Automatic Double Entrance Door Step
- Fan-Tastic® Vent with Rain Sensor in Kitchen and Bathroom
- Skylight in Bathroom
- A&E® 9000 Side Awning
- Front Entry Door with Power Flush Stepwell Cover
- · Driver's Side Power Window

OPTIONAL FEATURES

AIR CONDITIONING & HEATING

· Hydronic Zone Heating System

APPLIANCES & ACCESSORIES

- Norcold® Four Door Refrigerator with Icemaker (45 lbs.)
- Dometic® 1292 Refrigerator (12 Cubic Foot, 132 lbs.)
- Compact Washer/Dryer (185 lbs.)
- Navigation System Displayed on Rear View Monitor Screen (8 lbs.)
- U-Line Icemaker (57 lbs.)
- Bose 3-2-1 System, DVD/CD Player, and Subwoofer
- External Entertainment Center with Flat Screen TV and AM/FM CD Radio

CABINETS & FURNITURE

- Cherry Hardwood Cabinets
- Pecan Maple Hardwood Cabinets
- Summer Maple Hardwood Cabinets

ELECTRICAL FEATURES

- Trace® 2000 Watt Inverter (50 lbs.)
- Roof Mounted Spotlight (3 lbs.)
- · Automatic Generator Start

EXTERIOR FEATURES

- Front Protective Film
- · Gel-Coated Fiberglass Roof with 1/4" Foam Insulation

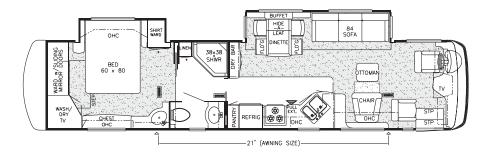
INTERIOR FEATURES

- Ceramic Floor Tile in Kitchen and Bath Areas
 (110 lbs.)
- 12" Marble Look Floor Tile in Kitchen and Bath Areas
- Ceramic Floor Tile in Between Driver and Passenger Seats (80 lbs.)

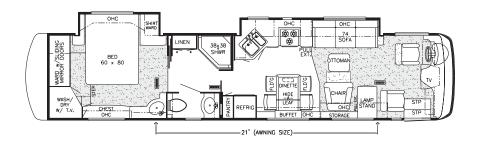
NEWMAR SPECIFICATIONS: 2003 MOUNTAIN AIRE DIESEL PUSHER



2003 Mountain Aire Diesel Pusher 4003



2003 Mountain Aire Diesel Pusher 4005



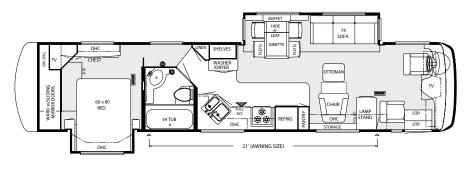
2003 Mountain Aire Diesel Pusher 4007

Model	MADP 4003		
APP. OVERALL LENGTH	40' 8"		
WIDTH	100		
APP. OVERALL HEIGHT	12' 1"		
INTERIOR WIDTH	94"		
INTERIOR HEIGHT	78"		
GREY	65		
SEWAGE	45		
WATER	105		
LP	32		
FURNACE	42,000		
WATER HEATER	10		

Model	MADP 4005		
APP. OVERALL LENGTH	40' 8"		
WIDTH	100		
APP. OVERALL HEIGHT	12' 1"		
INTERIOR WIDTH	94"		
INTERIOR HEIGHT	78"		
GREY	65		
SEWAGE	45		
WATER	105		
LP	32		
FURNACE	42,000		
WATER HEATER	10		

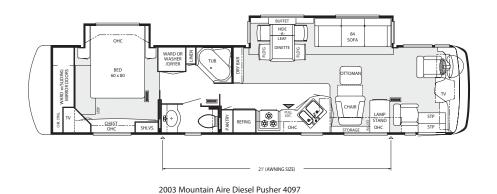
Model	MADP 4007		
APP. OVERALL LENGTH	40' 8"		
WIDTH	100		
APP. OVERALL HEIGHT	12' 1"		
INTERIOR WIDTH	94"		
INTERIOR HEIGHT	78"		
GREY	65		
SEWAGE	45		
WATER	105		
LP	32		
FURNACE	42,000		
WATER HEATER	10		

NEWMAR SPECIFICATIONS: 2003 MOUNTAIN AIRE DIESEL PUSHER



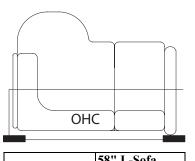
2003 Mountain Aire Diesel Pusher 4064

Model	MADP 4064
APP. OVERALL LENGTH	40' 8"
WIDTH	100
APP. OVERALL HEIGHT	12' 1"
INTERIOR WIDTH	94"
INTERIOR HEIGHT	78"
GREY	65
SEWAGE	45
WATER	105
LP	32
FURNACE	42,000
WATER HEATER	10

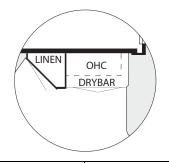


Model	MADP 4097
APP. OVERALL LENGTH	40' 8"
WIDTH	100
APP. OVERALL HEIGHT	12' 1"
INTERIOR WIDTH	94"
INTERIOR HEIGHT	78"
GREY	65
SEWAGE	45
WATER	105
LP	32
FURNACE	42,000
WATER HEATER	10

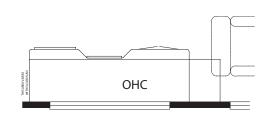
FLOORPLAN OPTIONS: 2003 MOUNTAIN AIRE DIESEL PUSHER



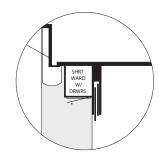
	58" L-Sofa
Option K140	MADP: 4005



	Dry Bar
Option K211	MADP: 4064

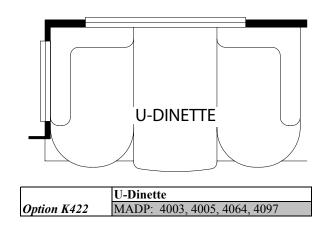


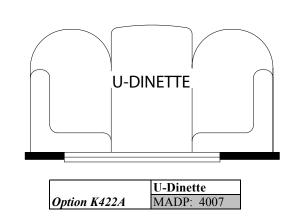
	61" Desk	
Option K235	MADP: 4003, 4007, 4064, 4097	

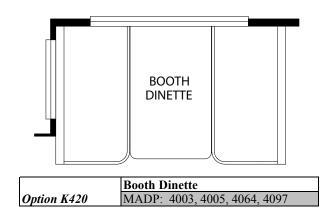


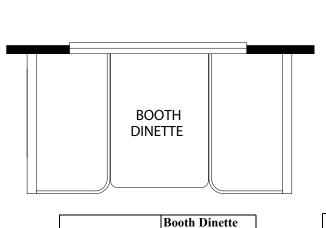
	Shirt Ward with Drawers
Option K281	MADP: 4003

FLOORPLAN OPTIONS: 2003 MOUNTAIN AIRE DIESEL PUSHER



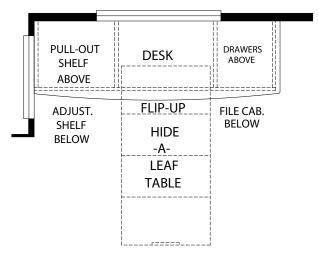


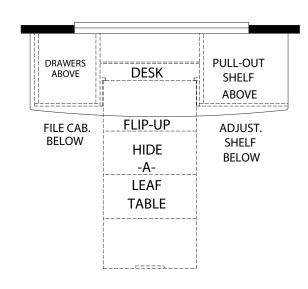




MADP: 4007

Option K421

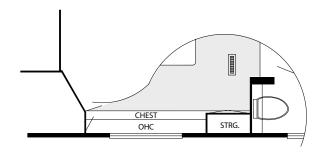


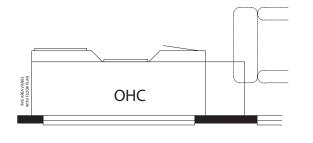


	Dinette Computer Station Combo	
Option K122	MADP: 4003, 4005, 4064, 4097	

Option K122A Dinette Computer Station Combo
MADP: 4007

FLOORPLAN OPTIONS: 2003 MOUNTAIN AIRE DIESEL PUSHER



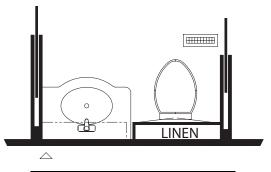


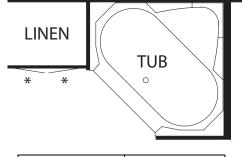
KING BED 72 x 80	•
da Lis	

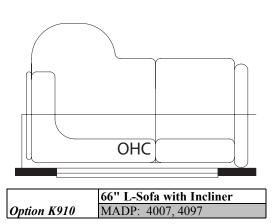
	Dresser Ctr. With
	Storage Tower
Option K280	MADP: 4005, 4007

	53" Desk
Option K326	MADP: 4005

	King Bed
Option K630	MADP: 4005, 4007

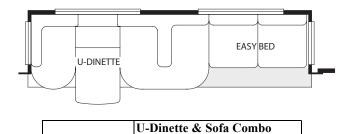






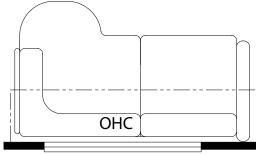
	Open Stool Room
Option P260	MADP: 4097

Corner Tub MADP: 4007 Option P370



MADP: 4005, 4097

Option K800



CHASSIS SPECIFICATIONS: 2003 MOUNTAIN AIRE DIESEL PUSHER

FREIGHTLINER CHASSIS INFORMATION

			ENGINE	AXLE	FUEL	WHEEL	*FRONT	*REAR			APP.	APP.
	NAME		HP	RATIO	CAP.	BASE	GAWR	GAWR	*GVWR	*GCWR	UVW	NCC
MA	DP	4003	400	4.63	150	276	14,000	19,000	33,000	43,000	27,105	5,895
MA	DP	4005	400	4.63	150	276	14,000	19,000	33,000	43,000	25,875	7,125
MA	DP	4007	400	4.63	150	276	14,000	19,000	33,000	43,000	26,735	6,265
MA	DP	4064	400	4.63	150	276	14,000	19,000	33,000	43,000	26,513	6,487
MA	DP	4097	400	4.63	150	276	14,000	19,000	33,000	43,000	26,450	6,550

SPARTAN CHASSIS INFORMATION

	NAME		ENGINE HP	AXLE RATIO	FUEL CAP.	WHEEL BASE	*FRONT GAWR	*REAR GAWR	*GVWR	*GCWR	APP. UVW	APP. NCC
MA	DP	4003	400	4.63	150	276	13,700	20,000	33,700	43,700	27,115	6,585
MA	DP	4005	400	4.63	150	276	13,700	20,000	33,700	43,700	26,975	7,725
MA	DP	4007	400	4.63	150	276	13,700	20,000	33,700	43,700	26,835	6,865
MA	DP	4064	400	4.63	150	276	13,700	20,000	33,700	43,700	26,807	6,893
MA	DP	4097	400	4.63	150	276	13,700	20,000	33,700	43,700	26,460	7,240

Lengths, Heights, Widths, and Dry Weights are approximate. Weight will vary based on optional equipment added to the above base weight.

GAWR: Gross Axle Weight Rating is the maximum permissible weight for an axle.

GVWR: Gross Vehicle Weight Rating is the maximum permissible weight of a fully loaded motorhome.

GCWR: Gross Combination Weight Rating is the value specified by the manufacturer of the vehicle as the maximum allowable loaded weight of this motorhome and any towed trailer or towed vehicle.

UVW: Unloaded Vehicle Weight is the weight of this motorhome as built at the factory with full fuel, engine oil, and coolants. The UVW does not include cargo, fresh water, LP gas, or dealer installed accessories.

NCC: Net Carrying Capacity is the maximum weight of all occupants, including the driver, personal belongings, food, fresh water, waste water, LP gas, tools, tongue weight of towed vehicle, dealer installed accessories, etc., that can be carried by the motorhome.

^{*} Specifications supplied by chassis manufacturer.

Totes	

otes	

otes	

Newmar Freedom WarrantyTM

3-36

The Newmar Freedom Warranty simply and clearly details the most impressive coverage in the industry. Three years or 36,000 miles, whichever comes first. Bumper to bumper. It's a symbol of our uncompromising pursuit of quality.

Newmar takes great pride in ensuring our owners have made the right choice. It's yet another way of reinforcing Newmar's commitment to the customer, and a challenge to the rest of the industry to raise its standards for the benefit of all RV owners.

Newmar has made this kind of protection possible, not only by building quality products, but also by demanding the same level of quality from our component manufacturers. When Newmar required them to match this 36-month pledge, everyone stepped up as expected. Now, Newmar is pleased to include these companies in our warranty - making the Newmar warranty truly complete.

The Newmar Freedom Warranty covers all components, except tires, battery and chassis (which is warranted for at least 36 months by its manufacturer).



Newmar Quality: A Way of Life. 355 N DELAWARE ST PO BOX 30 NAPPANEE IN 46550-0030

574.773.7791 • FAX: 574.773.2895

www.newmarcorp.com

We invite you to visit our state-of-the-art production facility in Nappanee, Indiana. Plant tours are offered at 10 a.m. and 1 p.m. Monday through Friday.

Don't forget to check out the Newmar Kountry Klub. All you need for eligibility is to be a proud owner of any of the fine Newmar recreational vehicles.

Some features shown in our literature are optional. Colors and finishes are photographic representations and may appear differently when viewing actual materials. Prices, specifications, and floorplans are subject to change at Newmar's discretion without prior written notice or obligation. Please see your dealer for actual samples and specifications.

©2002 Newmar Corporation. Printed in the U.S.A. (9/17/02)