

2017 LUXURY MOTOR COACH

When You Know The Difference





HAVE YOUR SIGHTS SET HIGHER?

Experience the Newmar Difference. Explore each of the following sections for a complete look at the 2017 King Aire luxury motor coach.

- (01) LIVING AREA
- (02) DINING
- (O3) KITCHEN
- (04) BEDROOM
- (05) BATHROOM
- (06) EXTERIOR



LUXURY HAS A NEW Jook

When one's name is synonymous with opulence, one must dress the part. That is why King Aire has received a full makeover for 2017, including a reimagined exterior created in partnership with British designer *Carsten Astheimer*. But total transformation is much more than skin deep. Such is the inspiration behind King Aire's stunning new cockpit, which showcases contrasted cross stitching, a full LCD display and two 12.1" touchscreens. There is even an available passenger-seat monitor that allows your co-captain to provide turn-by-turn directions.





KING AIRE tide like royatly

CHASSIS

Spartan® K3 Passive Steer tag axle chassis with a 600-horsepower Cummins® ISX diesel engine

INTERIOR

Maple, Cherry or Rift Oak hardwood cabinetry fit with full overlay doors and porcelain plank tile from end to end


STYLE

Four industry-exclusive interior décor selections featuring fabrics from the Ralph Lauren® Home Collection

ENTERTAINMENT

Standard exterior entertainment center, complete with a 43" Sony® 4K UHD TV and Bose® soundbar












Softer and more supple than any throne, heated and cooled Villa® front seats with 6-way power adjustments and Sahara Ultra-leather by Ultrafabrics® are gifted to both captain and cocaptain. Combining five-star accommodations with cinema-quality electronics, King Aire presents passengers with two Ultra Leather sofas, a Sony® 4K UHD TV and a Bose® CineMate home theater system.



3

LUXURY ON Command

Inside King Aire, every gorgeous fixture is paired with the proper amenity. Take the new stainless steel aproned front kitchen sink for example, which sits below a Delta® Touch₂O® faucet that activates with the tap of a finger. Stunning high-gloss hardwood cabinetry surrounds a drawer-mounted Fisher & Paykel® dishwasher, while polished solid-surface countertops encompass a recessed induction cooktop.



Many consider the King Aire master bedroom to be the finest found in any Class A coach. Appointed with fabrics from Ralph Lauren, the King-size bed is where you will find a Sleep Number adjustable mattress crowned by a window headboard with sliding panels. Come movie night, King Aire supplies everything but the popcorn, including a second 49" Sony 4K UHD TV, Blu-ray player and a Bose one-piece surround sound system. What's more, each nightstand doubles as a wireless charging station.




RALPH LAUREN®
HOME COLLECTION
Representing the world's
finest textiles











05

A REGAL Respite

King Aire offers no sweeter escape than the available 50"x34" shower,* which is complemented by full tile and a Fresca® panel with massage sprays and a foot wash. Outside, a twin vanity plays host to vessel sinks, dual medicine cabinets and a custom-made backlit mirror. Up above, Cathedral Ceiling adds six inches of headroom to the master bath, and ultimate convenience is delivered courtesy of a Whirlpool® stacked washer and dryer.

^{*}See dealer for floor plan availability



reduces steering effort and fatigue, and an auxiliary braking system produces

superior towed-vehicle stopping power.



EXTERIOR & INTERIOR Décor



ARUNDAL EXTERIOR

Awning Color: Linen Tweed



CAMBER EXTERIOR

Awning Color: Linen Tweed



DOVER EXTERIOR

Awning Color: Charcoal Tweed



DURHAM EXTERIOR

Awning Color: Charcoal Tweed

RALPH LAUREN HOME COLLECTION



ARUNDAL INTERIOR

a. Furniture b. Accent Fabric c. Accent Fabric d. Flooring e. Counter Top



DOVER INTERIOR

a. Furniture b. Accent Fabric c. Accent Fabric d. Flooring e. Counter Top



CAMBER INTERIOR

a. Furniture b. Accent Fabric c. Accent Fabric d. Flooring e. Counter Top



DURHAM INTERIOR

a. Furniture b. Accent Fabric c. Accent Fabric d. Flooring e. Counter Top







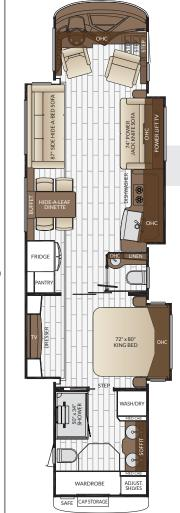


Floor Plans



Length	44'11"
Width	101.5"
App. Overall Heig	ht 13′04″
Interior Width	95.5"
Interior Height	84"
Grey Tank	80 gal.
Sewage Tank	60 gal.
Water Tank	105 gal.
Propane Tank	22 gal.
Furnace	50,000 btu





Length	44′11′
Width	101.5′
App. Overall	Height 13'04'
Interior Widt	h 95.5′
Interior Heigh	nt 84'
Grey Tank	80 gal
Sewage Tank	60 gal
Water Tank	105 gal
Propane Tanl	c 22 gal
Furnace	50,000 btu





Length	44′11
Width	101.5
App. Overall Heig	ht 13′04
Interior Width	95.5
Interior Height	84
Grey Tank	80 ga
Sewage Tank	60 ga
Water Tank	105 ga
Propane Tank	22 ga
Furnace	50,000 bt



Length	44'11"
Width	101.5"
App. Overall Heig	ght 13′04″
Interior Width	95.5"
Interior Height	84"
Grey Tank	80 gal.
Sewage Tank	60 gal.
Water Tank	105 gal.
Propane Tank	22 gal.
Furnace	50,000 btu



4584

Length	44'11"
Width	101.5"
App. Overall Heig	ht 13′04″
Interior Width	95.5"
Interior Height	84"
Grey Tank	80 gal.
Sewage Tank	60 gal.
Water Tank	105 gal.
Propane Tank	22 gal.
Furnace	50,000 btu

Length: 44′ 11″



4598


Length	44′11
Width	101.5
App. Overall Heig	ht 13′04
Interior Width	95.5
Interior Height	84
Grey Tank	80 gal
Sewage Tank	60 gal
Water Tank	105 gal
Propane Tank	22 gal
Furnace	50,000 btu

Quality CONSTRUCTION

Like a fine home, the 2017 King Aire is framed 16 inches on center and comes covered by a fiberglass roof with walkable decking and an integrated gutter rail.

BASEMENT

Cargo Liner
3/8" Floor Decking
13/8" Bead Foam
Galvanized Sheeting
(Prevents Distortion)



FLOOR PLAN	ENGINE HP	AXLE RATIO	FUEL CAP.	WHEEL BASE	FRONT GAWR	REAR GAWR	TAG GAWR	GVWR	GCWR	APP. UVW	APP. NCC
4513	600	4.3	200 gal.	292+TAG	20000 lb.	20000 lb.	14000 lb.	54000 lb.	74000 lb.	47800 lb.	6200 lb.
4519	600	4.3	200 gal.	292+TAG	20000 lb.	20000 lb.	14000 lb.	54000 lb.	74000 lb.	47750 lb.	6250 lb.
4533	600	4.3	200 gal.	292+TAG	20000 lb.	20000 lb.	14000 lb.	54000 lb.	74000 lb.	47750 lb.	6250 lb.
4553	600	4.3	200 gal.	292+TAG	20000 lb.	20000 lb.	14000 lb.	54000 lb.	74000 lb.	47650 lb.	6350 lb.
4584	600	4.3	200 gal.	292+TAG	20000 lb.	20000 lb.	14000 lb.	54000 lb.	74000 lb.	47650 lb.	6350 lb.
4598	600	4.3	200 gal.	292+TAG	20000 lb.	20000 lb.	14000 lb.	54000 lb.	74000 lb.	47650 lb.	6500 lb.

The content in our literature depicts and describes products that are subject to change. For the most recent images and information, please visit NewmarCorp.com.

Lengths, heights, widths and dry weights are approximate. Weight will vary based on optional equipment added to the above base weight.

GAWR: Gross Axle Weight Rating is the maximum permissible weight for an axle.

GVWR: Gross Vehicle Weight Rating is the maximum permissible weight for a fully loaded motor coach.

GCWR: Gross Combination Weight Rating is the value specified by the manufacturer of the vehicle as the maximum allowable loaded weight of this motor coach and any towed trailer or towed vehicle.

UVW: Unloaded Vehicle Weight is the weight of this motor coach as built at the factory with full fuel, engine oil and coolants. Does not include cargo, fresh water, propane gas or dealer-installed accessories.

NCC: Net Carrying Capacity is the maximum weight of all occupants, including the driver, personal belongings, food, fresh water, waste water, propane gas, tools, tongue weight of towed vehicle, dealer-installed accessories, etc., that can be carried by the motor coach.

Specifications supplied by the chassis manufacturer.

King Aire R-Values:

Roof R-Value = 24

Sidewall R-Value = 11

Floor R-Value = 16

Basement R-Value = 4

FEATURES & OPTIONS





EXTERIOR FEATURES

Full-Paint Masterpiece Finish™ with Cut & Buff and Nano Shield Protection on Front Cap

Chrome Power Baggage Door Locks, Keyless Entry Door with Touch Pad & Door Bell

Convex Exterior Mirrors with Remote Control, Defrost, Turn Signals and Side View Cameras

Entrance Door with Automatic Step

Rear Hitch for Towing Car

Assist Handle at Entrance Door

Mud Flaps

Air Horns

Rear Protective Tow Guard with Stainless Steel Newmar Name Cut Out

Undercoating

Hydraulic Leveling Jacks

Stainless Steel Exterior Trim Pieces and Entrance Door Kick Panel

Dual Latch Front Entrance Door with Power Flush Stepwell Cover

Holding Tank Levels Displayed in Exterior Water Works Compartment

Two Power Pass Through Storage Trays with Access from Either Side

Powered Door Lift for Engine Access

Baggage Door Alert System When Engine Running

OPTIONS

Patio Hammock Package

Stainless Steel Trim Kit for Exterior Compartment Doors

CONSTRUCTION FEATURES

Fiberglass Roof with Walkable Decking and Integrated Gutter Rail

Gelcoated Fiberglass Exterior Sidewalls, Front and Rear Caps

Aluminum-Frame Sidewalls & Roof Construction, 16" on Center

5/8" Foam Insulation Laminated in Sidewalls & Ceiling

Polar Pak R19 Batten Insulation on Roof

Mechanical Lock Arms on Non Hydraulic Slideout Rooms

WINDOWS, AWNINGS, & VENTS

Frameless Double-Pane Tinted Safety-Glass Windows

Fantastic® Vent with Rain Sensor in Kitchen and Bathroom

Hardwood Louvered Cover on Fantastic® Vent in Kitchen

Two Girard® Nova Side Awnings with Wind Sensor, Remote Control & LED Lights

Girard® Slideout Covers, Entrance Door & Power Window Awnings*

One Piece Tinted Windshield

Egress Door in Rear Bathroom*

Window Above Bed Concealed Behind Sliding Doors

Driver Side Power Window

CHASSIS FEATURES

Spartan® Passive Steer Tag Axle K3 Chassis with 600Hp Cummins ISX Engine

Cummins® Connected Diagnostic System

Air Leveling Control System

Polish Free Aluminum Wheels

Electronic Chassis Information Center in Dash

Cruise Control

Comfort Drive™ Steering with Power Column & Adjustable Control

Power Tilt & Telescope VIP Smart Steering Wheel

Electronic Stability Control

Recessed Fuel Fills with Crossover to Fill from Either Side

Back-Up Alarm

Anti-Lock Braking System

Memory Settings for Driver Seat Pedals, Steering Column & Mirrors

Tire Pressure Monitor System

Trip Travel Information-Displayed Onto Rear View Monitor Screen

Auxiliary Air Brake Kit for Towed Vehicles

OPTIONS

On Guard Collision Mitigation Adaptive Cruise System

AIR CONDITIONING & HEATING

Three 15M Penguin™ Heat Pump Central Air Conditioners with Remote Control Thermostat

Hydronic Zone Diesel Heat with Continuous Hot Water

Dash Heater and Air Conditioner

Driver & Passenger Dash Overhead Ventilation System

Roof Air Conditioning Drainage System

OPTIONS

Electric Radiant Heat Installed Below Main Floor Tile

ELECTRICAL FEATURES

12.5 kW Cummins Onan* Diesel Generator with Auto Changeover on Hydraulic Slide Out Tray

50 Amp Electrical Service with Flexible Cord with Automatic Transfer Switch

Eight 6-Volt AGM House Batteries on Pullout Tray

Battery Disconnect Switch for House Battery

10 Watt Solar Panel to Charge Chassis Battery

Two 3000 Watt True Sine Inverters

12 Volt Auxiliary Receptacle on Dashboard

Emergency Engine Start Switch

Engine Block Heater

Exterior Security Lights

Midship Side Turn Signals

LED Lights Recessed in Ceiling and Underneath Overhead Cabinets

Backlight Vanity Mirror in Floorplans with Double Vessel Sinks

Accent Lights in Feature Ceiling, Slideout Fascia Trim, and Lambrequins

LED Lighting in Pull Out Pantry, Kitchen and Bathroom Base Cabinets

LED Lights in Exterior Storage Compartments on Automatic Switches

LED Docking Lights with Stainless Steel Trim

Manually Operated Hold-To-Run Slideout Switch

Automatic Generator Start on Low Battery or Temperature Setting

Cable TV Connection

Interior Courtesy Lights

Power Rewind Wheel with 50' Cord

Secondary Multiple Touch Screen in Bedroom

Silverleaf® Multiplex Electrical Wiring System

Solar Prep Rated for 1200 Watts with Six Gauge Wire from Roof to House Battery

High Power USB Charger at Dinette and Bedroom Night Stand

Wireless Charging Mat in Dash and Nightstand Countertops

Exterior LED Accent Lights Below Perimeter of Unit and Under Door Side Slideouts

Exterior LED Accent Lights Above Rear Tow Guard

OPTIONS

30 Amp/120 Volt Cord Connection for Stacker Trailer

4 Sunforce Flexible 95 Watt Solar Panels on Roof

Roof-Mounted Spot Light

PLUMBING & BATH FEATURES

Demand Water System

Sewage Holding Tank Rinse

Dometic® Concerto Electric Flush or Macerator Stool*

Full Tiled Shower Walls and Floor

Fold Down Shower Seat

Assist Handle in Shower

Water Filter for Entire Unit

Exterior Convenience Station

Auto Fill for Fresh Water Tank

Power Water Hose Reel

Manabloc Plumbing System

Touch Kitchen Faucet

Power Dump Valves for Holding Tanks

UV/Carbon Filter Drinking Water Purifier with Dedicated Kitchen Faucet

OPTIONS

Black China Bowl Stools

RV Sanicon Turbo System

Hot Water Line to Generator Area



ENTERTAINMENT (=)

INTERIOR FEATURES

Designer Feature Ceiling and Cathedral Ceiling with Added Height on Rear Bath Floorplans*

Porcelain Plank Tile Floor in Kitchen, Bathroom, Bedroom and Living Areas

Auto Motion Power Window Shades and Lambrequins

Auto Motion Power Shades for Windshield and Driver/Passenger Side Windows

Polished Solid Surface Window Sills

Shoe Storage Shelves Recessed into Rear Cap Wardrobe

Interior Assist Handle at Main Entry Door

Exclusive Ralph Lauren® Fabrics

Safe Located in Bedroom Wardrobe

10 Bc Fire Extinguisher, Smoke Detector, Propane and Carbon Monoxide Detector

OPTIONS

Silhouette Power Window Shades

CABINETS & FURNITURE

Sable Maple Hardwood Cabinets with High Gloss Finish & Fully Overlay Doors

Concealed Hinges on Cabinet Doors

High Polished Solid Surface Countertop in Kitchen with Stainless Steel Aproned Sink

Passenger Seat Work Station

High polished Solid Surface Countertop with Vessel Sinks in Master Bathroom

Drawers with Dove Tail Sides with Self Closing Full Extension Ball Bearing Guides

Villa® Ultrafabrics Ultra-leather Sofa and Front Seats with Integrated Seatbelts

Heated & Cooled Front Seats with Power-Lumbar, Recline, Footrest & Queen Sized Passenger Seat

Sleep Number® Premier Radius Corner Air Mattress

Lifts on Bed Top

Cedar Paneling in Bedroom Wardrobe

Power Jackknife Sofa*

Pullout Pantry Shelves*

OPTIONS

Ginger Glazed Cherry High Gloss Finish Cabinets with Fully Overlay Doors

Cashmere Rift Oak High Gloss Finish Cabinets with Fully Overlay Doors

Havana Rift Oak High Gloss Cabinets with Fully Overlay Doors

Overhead Cabinet Above Dinette

Overhead Cabinet Above Off Door Side Sofa

Overhead Cabinet in Dinette/Living Room Slideout

U-Dinette with Power Adjusted Table

Power Extenda Flex Dinette

Sofa/U-Dinette Ensemble

Combination Desk with Buffet Table, Two Fixed/Two Folding Chairs

Door Side Dormi Sofa with Air Mattress, Off Door Side Power Extenda L Sofa

Door Side Televator TV, Off Door Side Two Recliners with Lampstand

Door Side Dormi Sofa with Air Mattress, Off Door Side Recliners with Lampstand

Door Side Fireplace with 49" TV on Televator in Place of Sofa

Power Flip Up Sofa in Bed Base

Power Incline Head of Bed

Furo Booth Dinette

84" Extenda L Sofa in Place of 84" Hide-A-Bed Sofa

Fireplace Below Living Room TV on 4584 floorplan*

Hide-a-bed Sofa/Euro Booth Dinette Ensemble

Off Door Side Two Recliners with Lampstand and Door Side Hide-A-Bed

Sofa/Euro Booth Dinette Ensemble

Power Extenda L Sofa in Place of Hide-A-Bed Sofa

Side Folding Hide-A-Bed with Gel Mattress

Sofa 87"

APPLIANCES

Convection Microwave with Recessed Two Burner Gas Cooktop

Whirlpool® Two Piece Stacked Washer & 220 Volt Dryer

Whirlpool® Stainless Steel 19.7 Cf Refrigerator with Water Dispenser

Dishwasher in a Drawer with Stainless Steel Front

Dometic® 2.8 Cf Freezer on Pullout Tray in Exterior Baggage Compartment

Flush Gas Cooktop Cover of Matching Countertop Material

Fireplace in Living Area*

Central Vacuum with Tool Kit

OPTIONS

All Electric, Recessed and Portable Induction Cooktop and Eight Extra Batteries

AUDIO, VIDEO & ACCESSORIES

Sony® Ultra High Definition 49" TV and Blu-Ray Disc Player in Living & Bedroom Areas

Bose® Solo 15 Speaker with Bluetooth in Bedroom

Bose® CineMate Home Theater System with Universal Remote

Dash Radio with Touch Screen Navigation, Dual Monitors, Harman/JBL® 360 Watt Sound System and Subwoofer

Winegard® Rayzar Automatic Digital TV Antenna

Satellite Dish Prep on Roof

360 Degree Exterior Camera System

Cat 6 TV Cables

Infrared Repeater System to Operate Audio/Visual Components

Sony® Tablet-with Control of AV Equipment, Lights, Shades, Keyless Entry and Silverleaf® App

Internet Connectivity for Remote Access to Motor Home

Wireless Router

Sirius XM® Radio Capability with Antenna (Does Not Include Monthly Subscription)

Two 11" LCD Flip Down Monitor/DVD Player with Headphone*

Exterior Entertainment Center in Storage Compartment with Sony* 43'' 4K UHD TV & Soundbar

OPTIONS

Sony® 43" 4K UHD TV in Front Overhead

Exterior Entertainment Center in Sidewall with Sony® 43" 4K UHD TV and Soundbar

Winegard® Automatic Dome Satellite

Winegard® Automatic Open Face Satellite

Winegard® In Motion Satellite

KVH In Motion Dome Satellite

Extra Monitor for Navigation on Passenger Side

Rear Camera Prep for Use with Stacker Trailer

Remote Control Rear View Color Camera

Security System

*Check with dealership on floor plan availability.

The content in our literature depicts and describes products that are subject to change. For the most recent images and information, please visit NewmarCorp.com.



The Newmar Difference goes beyond our industryleading motor coaches to deliver you with an unrivaled ownership experience.



QUALITY FROM THE START

Every Newmar is crafted one at a time by folks who have spent an average of 13 years building them. And each coach we assemble must undergo more than 1,000 quality checks before ever leaving the Newmar factory.



FVFRYTHING - ALL IN ONE PLACE

As a Newmar owner, you'll find dozens of resources specific to your coach through Newgle, an easy-to-use knowledge base that houses everything from user guides to technical support documents.



FRIENDS FOR LIFE

Join Newmar and meet fellow owners through the Newmar Kountry Klub, a top social club for RV travelers for close to 30 years. Or, connect using the world's only social sharing website created for RVers, by RVers -GoNewmar.com.



WE'RE HERE TO HELP

Have a question? Need to file a claim? Our Warranty team is ready, willing and able to do whatever it takes to make things right, right away.



SEAMLESS SERVICE

Available 24/7, our service specialists ship in-stock parts to arrive the next day. And if a part is out of stock, we'll pull it from the production floor. It's all about getting you back out on the road A.S.A.P.



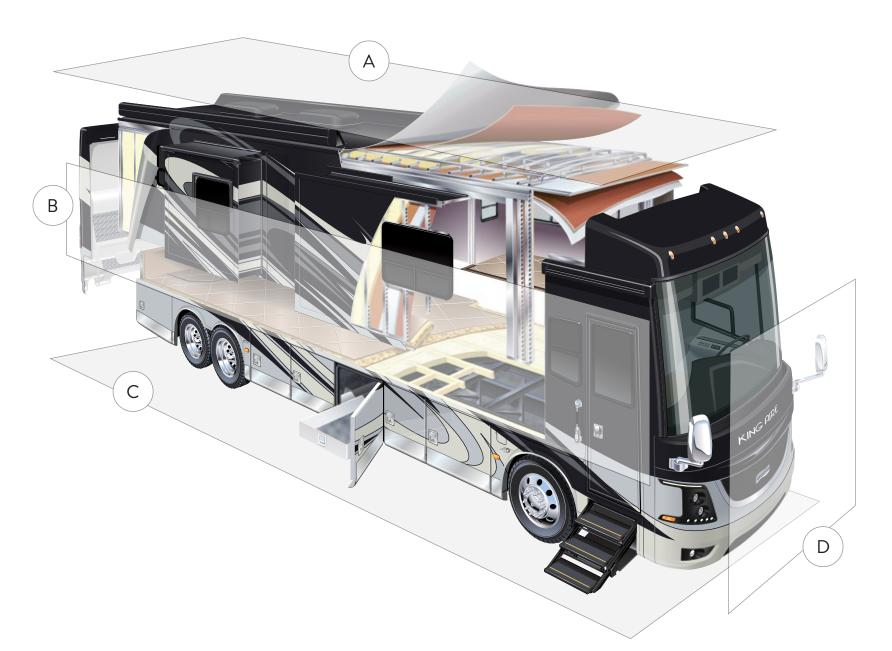
WE HAVE YOUR BACK

Should you find yourself in need of roadside assistance, we'll send a mobile service technician out to assist you virtually anywhere in North America.



ROCK-SOLID WARRANTY COVERAGE

All models include a 1-year/unlimited mileage limited warranty and a 5-year, non-transferable structural warranty that covers your vehicle's superstructure in the event it fails to perform. Ask your Newmar dealer for details.



A. ROOF

Fiberglass Roof with Walkable Decking

Fiberglass Batten Insulation

A/C Ducting

16" on Center Aluminum Rafter Framing

Kraft Paper Vapor Barrier

5/8" Bead Foam

3/16" Panel

Padded Vinyl Overlay

B. SIDEWALL

Interior Wall Panel

5/8" Bead Foam

Kraft Paper Vapor Barrier

Fiberglass Batten Insulation

Composite One-Piece Gelcoat Exterior Sidewall

Aluminum Framing

C. FLOOR

Tile

5/8" Floor Decking

Fiberglass Batten Insulation

16" on Center Wood FramingPolyethylene Moisture Barrier

D. EXTERIOR

15M Penguin™ Heat Pump Central Air Conditioners

One-Piece Bonded Windshield

Polish Free Aluminum Wheels

Frameless, Double-Pane, Tinted Safety-Glass Windows

Side-Hinged Baggage Doors with Optional Pull-Out Tray

OUR PARTNERS

Where the Finest Names in Quality and Performance are Along for the Ride

To ensure that you experience only the best in comfort, control and unsurpassed convenience in our incomparable family of Luxury Coaches, Newmar partners with the most prestigious names in mobile lifestyle, entertainment and technology. These brands are leaders in their fields and legends in providing customers with new, unsurpassed levels of quality and reliability. Best-in-class performance from names you can trust. At Newmar, that's our difference. And our promise.

Partners

Freightliner® Custom Chassis

Freightliner Custom Chassis are renowned for their exceptional ride, responsive handling characteristics and extraordinary reliability.

Sony®

Sony brings the best in entertainment technology to your home on wheels through cutting-edge 4K and LED TVs, Blu-ray players and more.

Spartan® Chassis

Spartan Chassis consistently deliver superior performance, exceptional safety ratings and industry-leading technology.











THE MILLER WAY

Industry-Leading Quality, From Our Family to Yours

For the Miller family, RVs are what we build because RVing is what we love. To us, the RV lifestyle is more than our business – it's our passion. Our customers choose Newmar time and time again because they trust in us, our products and our people.

I myself am proud to own a Dutch Star designed, assembled and backed by artisans, engineers and service specialists who represent the best our industry has to offer. Men and women who have spent an average of 13 years as members of the Newmar family. Without them, The Newmar Difference simply wouldn't exist.

MATERIANI

Matt Miller

Newmar President, lifelong motor coach enthusiast

WHEN YOU KNOW THE Difference

