







FORWARD

brightest futures are realized by those willing to blaze a new trail. Lead rather than follow. And reject cookie-cutter imitation in favor of cutting-edge innovation. That's why we are committed to spending the next half century creating handcrafted motor coaches that go above and beyond their batch-built competition. Coaches designed and engineered to help you live the RV lifestyle to the absolute fullest. Join us, and discover the Newmar difference for yourself.

MANNETHAN

Matt Miller, President





THE OPEN ROAD IS

CALLING

Redesigned for 2018, Bay Star Sport combines unexpected extras with unmatched Newmar quality, the result of a 10-day assembly, paint, and inspection process. Inside, an all-new instrument panel houses a USB outlet, JBL® cockpit audio, and a rearview monitor with sound. There's even an available Rand McNally® navigation system and a stowable passenger workstation.

The industry's best

Mustang full-paint Masterpiece™ finish, frameless windows

Tried and true

Ford® F-53 chassis with a 320-HP V10 engine

BELONGS

From a Vizio® LED TV to the pair of optional Wi-Fi solutions, family-friendly accommodations are everywhere inside the Bay Star Sport. Select floor plans can be had with a dropdown bunk bed and either a Hide-A-Bed or Fold-N-Tumble sofa, while floor plan 3307 is available with both a dinette booth and a Flexsteel® couch that transforms into a set of bunk beds in seconds.


Welcome home

Floor plan 3307 with Mustang décor, travertine-patterned vinyl flooring

Enjoy together

Available dinette booth





TO MORSELF

Decorated by a mosaic backsplash with chrome accents, the kitchen is where you will find everything you need to eat well away from home, like a three-burner cooktop with oven, an over-the-range microwave, and a Dometic® refrigerator. A solid-surface countertop surrounds the stainless steel double-bowl sink, while floor plan 3307 adds an extra storage pantry.

Made in Nappanee

Astoria glazed maple cabinetry with concealed hinges

It's your choice

New Calypso wood finish also available (not shown)



ESCAPE

Opt for the available LED TV and DVD player and take in the latest Hollywood blockbusters from inside of a bedroom that can be shielded from the rest of the cabin using a uniquely engineered pocket door. A large rear window is included with select floor plans, and a backlit fascia covers each slideout. Over in the master bath, a solid-surface wood vanity provides plenty of storage.

Rest easy

Queen bed with quilted bedspread and accent pillow

Feel restored

36" x 30" shower with skylight and power vent





MADE FOR MAKING

MEMORIES

Donning all-new front and rear caps with concealed hinges, a Carefree of Colorado® power side awning, and DuraShield™ front cap paint protection, the 2018 Bay Star Sport looks good in the great outdoors. And it's a breeze to drive, thanks to an independent front suspension, Bilstein™ shock absorbers, cruise control, and available side-view cameras.

Quiet power

Standard Cummins®
Onan generator

The little things

Lit exterior storage, automatic entrance-door steps



EXTERIOR & INTERIOR DÉCOR

MUSTANG EXTERIOR

Awning Color: Linen Tweed



PALOMINO EXTERIOR

Awning Color: Charcoal Tweed



MUSTANG INTERIOR

a. Furniture/ Fabric b. Carpet c. Counter Top



PALOMINO INTERIOR

a. Furniture/ Fabric b. Carpet c. Counter Top

BAY STAR SPORT FLOOR PLANS



ASTORIA GLAZED MAPLE



SIENNA GLAZED MAPLE



CALYPSO GLAZED MAPLE



27'11"
101.5"
12'04"
95.5"
80"
60 gal.
40 gal.
75 gal.
25 gal.
30,000 btu



2812

		2012	
		Length	28′1
		Width	101.5
		App. Overall Heigh	nt 12′04
		Interior Width	95.5
		Interior Height	80
Е		Grey Tank	60 ga
ľΥ		Sewage Tank	40 ga
,		Water Tank	75 ga
RT RD		Propane Tank	25 ga
ا ا		Furnace	30,000 bt
	I		

BAY STAR SPORT





Length	31′11″
Width	101.5"
App. Overall Height	12'04"
Interior Width	95.5"
Interior Height	80"
Grey Tank	60 gal.
Sewage Tank	40 gal.
Water Tank	75 gal.
Propane Tank	25 gal.
Furnace	30,000 btu

FLOOR PLANS



Length	33'11"
Width	101.5"
App. Overall Height	12'04"
Interior Width	95.5"
Interior Height	80"
Grey Tank	60 gal.
Sewage Tank	40 gal.
Water Tank	75 gal.
Propane Tank	25 gal.
Furnace	35,000 btu



Length	33'11"
Width	101.5"
App. Overall Height	12'04"
Interior Width	95.5"
Interior Height	80"
Grey Tank	60 gal.
Sewage Tank	40 gal.
Water Tank	75 gal.
Propane Tank	25 gal.
Furnace	35,000 btu



MECHANICAL & ELECTRICAL (**)



EXTERIOR FEATURES

Exterior Masterpiece Full Painted Graphics with Clearcoat Finish

DuraShield™ Protection on Front Cap

Lighted Exterior Storage Compartments

Automatic Step for Entrance Door

Convex Exterior Mirrors

Rear Hitch for Towing Car

Assist Handle at Entrance Door

Undercoating

Mud Flaps

OPTIONS

Convex Exterior Mirrors with Defrost and Remote Control

Hydraulic Leveling Jacks

Rear Ladder

Flag Pole Bracket

Temporary Windshield Protection for Transport Only

CONSTRUCTION FEATURES

BriteTEK™ Roof with Walkable Deck

Gelcoated Fiberglass Exterior Sidewalls, Front & Rear Caps

Aluminum-Frame Sidewalls & Roof Construction, 16" on center

5/8" Foam Insulation Laminated in Sidewalls & Ceiling

WINDOWS, AWNINGS & VENTS

One Piece Tinted Windshield

Frameless Single Pane Tinted Safety-Glass Windows

Power Vent in Bathroom

Skylight Above Shower

Carefree Travel'r Side Awning

OPTIONS

Slideout Covers

Frameless Double-Pane Tinted Safety Glass Windows

Rear Window in Bedroom

Power Vent in Kitchen

CHASSIS FEATURES

Ford® F-53 Chassis 18,000 lb. on 27' Floor Plans

Ford® F-53 Chassis 20.500 lb. on 28'-33' Floor Plans

Tilt Steering Wheel

Stainless Steel Wheel Simulators

AIR CONDITIONING & HEATING

13.5M Brisk® Central Air Conditioner

Dash Heater and Air Conditioner

Propane Gas Furnace with Ducted Heat

OPTIONS

15.0M Penguin™ Heat Pump Central Air Conditioner

Driver & Passenger Overhead Dash Fans

Two 13.5 Penguin Heat Pump A/C, 5.5 Onan Generator, 50 Amp Electrical Service with Energy Management System*

ELECTRICAL FEATURES

4.0 kW Cummins Onan® Generator with Remote Switch and Automatic Changeover

30 Amp Electrical Service with Flexible Cord and Automatic Transfer Switch

Two 12 Volt House Batteries

Manual Battery Disconnect Switch for House Battery

12 Volt Auxiliary Receptacle on Dashboard

45 Amp Converter

Daytime Running Lights

Emergency Engine Start Switch

LED Interior Lighting

Manually Operated Hold-To-Run Slideout Switch

Cable TV Connection

USB Outlet at Dash for Driver Use

OPTIONS

1000 Watt Inverter Run to TVs*

PLUMBING (1)

INTERIOR (=

ENTERTAINMENT



PLUMBING & BATH FEATURES

Demand Water System

Sewage Holding-Tank Rinse

Water Heater Bypass System

Dometic® 310 China Bowl Stool

ABS Shower Surround with Shower Door

Systems Monitor Panel

INTERIOR FEATURES

Vinyl Ceiling Panels

Pleated Window Shades

Decorative Wall Art

Mini Blinds in Kitchen and Bathroom Windows

Vinyl Floor in Kitchen, Living Area and Bathroom

Carpeting in Bedroom and on Slideout Floors

Interior Assist Handle at Main Entrance Door

Quilted Bedspread and Accent Pillow

Inlaid Six Panel Design Interior Passenger Doors

Auto Motion Power Shade at Windshield & Manual Shades at Driver & Passenger Side Windows

Dash Panel Color Coordinated ABS

10 Bc Fire Extinguisher, Smoke Detector, Propane and Carbon Monoxide Detector

CABINETS & FURNITURE

Calypso Glazed Maple Mitered Designer Cabinet Doors- Matte Finish

Concealed Hinges on Cabinet Doors

Drawers with Full Extension Guides

Polished Solid Surface Countertop in Kitchen with Stainless Steel Sink

Solid Surface Countertops in Bathroom and Bedroom

Flexsteel® Delux Leather Sofa and Front Seats

Passenger Seat Work Station

Lifts on Bed Top

Smooth-Top Mattress

OPTIONS

Astoria Glazed Maple Mitered Designer Cabinets-Opt. Matte Finish

Sienna Glazed Maple Mitered Designer Cabinets-Opt. Matte Finish

Drop Down Bunk Bed Over Driver/Passenger Seats with Electric Release Latches*

Plush Pillow Top Mattress

Folding Cockpit Table

Side Folding Hide-A-Bed Sofa 87"*

74" Fold-N-Tumble with Air Mattress

84" Jackknife Sofa in Place of 84" Jackknife L-Sofa*

87" Bunk Sofa*

Buffet Dinette

Combo Buffet Dinette, Two Fixed/Two Folding Chairs

68" Jackknife Sofa with Removable Table 2812 Only

LED TV in Living Area (TV Sizes Vary per Floor Plan)

AUDIO, VIDEO & ACCESSORIES

Dash Radio/CD Player with Harman/JBL 180 Watt Sound System

Rearview Colored Monitor System with Audio

Winegard Digital TV Antenna

TV Jack and 110 Volt Recept in Door Side Exterior Storage Compartment

Satellite Dish Prep on Roof

OPTIONS

32" LED TV in Bedroom

DVD Player with Coax Switcher

Side View Cameras Displayed onto Rearview Monitor Screen

WiFiRanger Skypro Pack Router

Winegard Cellular In Motion WiFi

Xite Dash Radio, 6" Monitor with Rand McNally Navigation

Winegard Cellular in Motion WiFi Prep

*Check with dealership on floor plan availability.

The content in our literature depicts and describes products that are subject to change. For the most recent images and information, please visit NewmarCorp.com.

APPLIANCES

Three-Burner Range with Oven

Range Hood with Light and Fan

Microwave

Dometic® 6 Cf. Refrigerator with Wood Paneling Front

6 gal. Gas Water Heater with Direct Spark Ignition

OPTIONS

Norcold 12 Cf. 4-Door Refrigerator with Icemaker*



YOUR WAY

With ten versatile floor plans, the all-new 2018
Bay Star is adored by those who love choice.
Want a full bath-and-a-half? Choose 3403.
Bringing the whole crew? 3124, 3401, and 3414 can all be had with a couch that turns into bunk beds. Bay Star is even available with an outdoor kitchen fitted with a refrigerator, sink, and storage cabinets when you select 3009, 3414, 3518, or 3532.

Dazzling color

Whitecap full-paint Masterpiece™ finish

Added vision

Convex side mirrors with defrost, optional side-view cameras

PURPOSE-BUILT

TO PLEASE

The 2018 Bay Star offers an available Bose® Solo 5 soundbar and two separate in-coach Wi-Fi solutions. Two-tone Ultralux captain's chairs feature a passenger footrest and workstation, and floor plan 3414 includes an 87" Flexsteel® sofa, a retractable 48" Sony® LED TV with DVD player, and opposing slideouts that extend to create an especially spacious galley.

Room to roam

Floor plan 3414 with Whitecap décor

Great looks

Backlit slideout fascia, optional vinyl tile





YOU CRAVE

Floor plan 3414 makes your dream of having a luxurious L-shaped kitchen a reality, while adding an available freestanding Hide-a-Leaf dinette. And every Bay Star lets you explore your culinary creativity using a polished solid-surface countertop, double-bowl stainless steel sink, and an upgraded Whirlpool® overthe-range microwave. Wood cabinetry can even be dressed in a new Calypso finish, as shown.

Tasteful details

New octagon-shaped mosaic backsplash

Keep it fresh

Standard wood-paneled Norcold® refrigerator





SERENITY

Covered by a designer bedspread, scarf, and accent pillow, the Bay Star master suite features a queen bed that rests between two solid-surface nightstands, providing an ideal view of a second Sony® LED TV with DVD or optional Blu-ray player. What's more, select floor plans come equipped with a 40"x 26" sliding-door shower.

Settle right in

Queen bed with wood-bound headboard

Be rejuvenated

Available twin-sink vanity





ARRIVE. UNWIND.

REPEAT.

Whatever the forecast, a Dometic® Weather Pro power side awning has you covered, while a quiet Cummins® Onan generator delivers reliable power on demand. Watch your favorites fireside with the available exterior-mounted Sony® LED TV, and, in the morning, easily load your belongings behind a set of side-hinged baggage doors. Up front, a modern new instrument panel houses a JBL® cockpit audio system and an available sixinch monitor with Rand McNally® navigation.

See clearly

Fully bonded windshield with defrost feature

Strong roots

Ford® F-53 chassis, new front and rear caps

EXTERIOR & INTERIOR DÉCOR

LUXURY VINYL PLANK FLOORING



INTRIGUE EXTERIOR

Awning Color: Charcoal Tweed



INTRIGUE INTERIOR

a. Furniture/ Fabric b. Carpet c. Counter Top



ASTORIA GLAZED
MAPLE FLOORING



SIENNA GLAZED

MAPLE FLOORING



CALYPSO GLAZED
MAPLE FLOORING



WHITECAP EXTERIOR

Awning Color: Charcoal Tweed



WHITECAP INTERIOR

a. Furniture/ Fabric b. Carpet c. Counter Top



ASTORIA GLAZED MAPLE



SIENNA GLAZED MAPLE



CALYPSO GLAZED MAPLE

BAY STAR

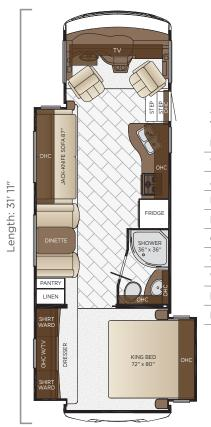


Length	30′11″
Width	101.5"
App. Overall Heig	ght 12'08"
Interior Width	95.5"
Interior Height	80"
Grey Tank	60 gal.
Sewage Tank	40 gal.
Water Tank	75 gal.
Propane Tank	25 gal.
Furnace	40,000 btu



Length	31'11"
Width	101.5"
App. Overall Heig	ht 12'08"
Interior Width	95.5"
Interior Height	80"
Grey Tank	60 gal.
Sewage Tank	40 gal.
Water Tank	75 gal.
Propane Tank	25 gal.
Furnace	40,000 btu

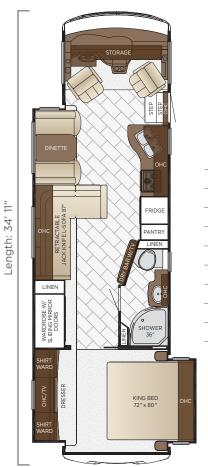
FLOOR PLANS



Length	31'11"
Width	101.5"
App. Overall Heig	ht 12'08"
Interior Width	95.5"
Interior Height	80"
Grey Tank	60 gal.
Sewage Tank	40 gal.
Water Tank	75 gal.
Propane Tank	25 gal.
Furnace	40,000 btu



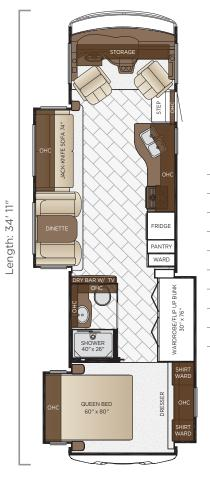
Length	33'11"
Width	101.5"
App. Overall Heigl	ht 12'08"
Interior Width	95.5"
Interior Height	80"
Grey Tank	60 gal.
Sewage Tank	40 gal.
Water Tank	75 gal.
Propane Tank	25 gal.
Furnace	40,000 btu



Length	34'11"
Width	101.5"
App. Overall Heigl	ht 12'08"
Interior Width	95.5"
Interior Height	80"
Grey Tank	60 gal.
Sewage Tank	40 gal.
Water Tank	75 gal.
Propane Tank	25 gal.
Furnace	40,000 btu

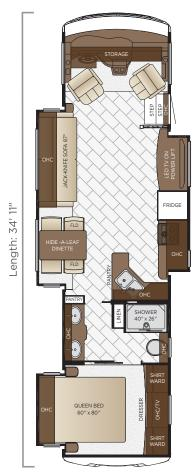
BAY STAR



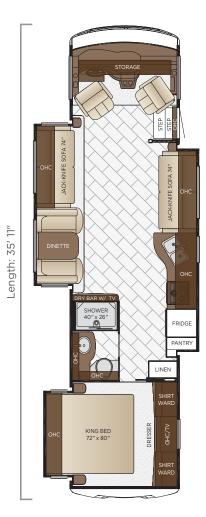


Length	34'11"
Width	101.5"
App. Overall Heig	ht 12'08"
Interior Width	95.5"
Interior Height	80"
Grey Tank	60 gal.
Sewage Tank	92 gal.
Water Tank	75 gal.
Propane Tank	25 gal.
Furnace	40,000 btu

FLOOR PLANS



Length	34'11"
Width	101.5"
App. Overall Heig	ht 12'08"
Interior Width	95.5"
Interior Height	80"
Grey Tank	60 gal.
Sewage Tank	40 gal.
Water Tank	75 gal.
Propane Tank	25 gal.
Furnace	40,000 btu



Length	35′11″
Width	101.5"
App. Overall Heig	ht 12'08"
Interior Width	95.5"
Interior Height	80"
Grey Tank	60 gal.
Sewage Tank	40 gal.
Water Tank	75 gal.
Propane Tank	25 gal.
Furnace	40,000 btu



Length	35'11"
Width	101.5"
App. Overall Heig	ht 12'08"
Interior Width	95.5"
Interior Height	80"
Grey Tank	60 gal.
Sewage Tank	40 gal.
Water Tank	75 gal.
Propane Tank	25 gal.
Furnace	40,000 btu

QUALITY YOU CAN FEEL

Like a fine home, both the 2018 Bay Star Sport and Bay Star are framed 16 inches on center, and are covered by a fiberglass roof with walkable decking and an integrated gutter rail.

BAY STAR SPORT											
FLOOR PLAN	ENGINE HP	AXLE RATIO	FUEL CAP.	WHEEL BASE	FRONT GAWR	REAR GAWR	TAG GAWR	GVWR	GCWR	APP. UVW	APP. NCC
2702	320	4.30	80 gal.	172	7000 lb.	12000 lb.	n/a	18000 lb.	23000 lb.	15191 lb.	2809 lb.
2812	320	5.38	80 gal.	190	7500 lb.	13500 lb.	n/a	20500 lb.	26000 lb.	16320 lb.	4180 lb.
2903	320	5.38	80 gal.	190	7500 lb.	13500 lb.	n/a	20500 lb.	26000 lb.	16395 lb.	4105 lb.
3113	320	5.38	80 gal.	200	7500 lb.	13500 lb.	n/a	20500 lb.	26000 lb.	14564 lb.	5936 lb.
3307	320	5.38	80 gal.	216	7500 lb.	13500 lb.	n/a	20500 lb.	26000 lb.	17664 lb.	2836 lb.
3312	320	5.38	80 gal.	216	7500 lb.	13500 lb.	n/a	20500 lb.	26000 lb.	17664 lb.	2836 lb.

BAY STAR											
FLOOR PLAN	ENGINE HP	AXLE RATIO	FUEL CAP.	WHEEL BASE	FRONT GAWR	REAR GAWR	TAG GAWR	GVWR	GCWR	APP. UVW	APP. NCC
3009	320	5.38	80 gal.	200	8000 lb.	15000 lb.	n/a	22000 lb.	26000 lb.	17494 lb.	4506 lb.
3113	320	5.38	80 gal.	200	8000 lb.	15000 lb.	n/a	22000 lb.	26000 lb.	17834 lb.	4166 lb.
3124	320	5.38	80 gal.	200	8000 lb.	15000 lb.	n/a	22000 lb.	26000 lb.	18174 lb.	3826 lb.
3333	320	5.38	80 gal.	216	8000 lb.	15000 lb.	n/a	22000 lb.	26000 lb.	19114 lb.	2886 lb.
3401	320	5.38	80 gal.	220	8000 lb.	15000 lb.	n/a	22000 lb.	26000 lb.	19186 lb.	2814 lb.
3403	320	5.38	80 gal.	216	8000 lb.	15000 lb.	n/a	22000 lb.	26000 lb.	19178 lb.	2822 lb.
3406	320	5.38	80 gal.	220	8000 lb.	15000 lb.	n/a	22000 lb.	26000 lb.	18540 lb.	3460 lb.
3414	320	5.38	80 gal.	220	8000 lb.	15000 lb.	n/a	22000 lb.	26000 lb.	19178 lb.	2822 lb.
3518	320	6.17	80 gal.	228	9000 lb.	15500 lb.	n/a	24000 lb.	30000 lb.	19322 lb.	4668 lb.
3532	320	6.17	80 gal.	228	9000 lb.	15500 lb.	n/a	24000 lb.	30000 lb.	19322 lb.	4668 lb.

The content in our literature depicts and describes products that are subject to change. For the most recent images and information, please visit NewmarCorp.com.

Lengths, heights, widths and dry weights are approximate. Weight will vary based on optional equipment added to the above base weight.

GAWR: Gross Axle Weight Rating is the maximum permissible weight for an axle.

GVWR: Gross Vehicle Weight Rating is the maximum permissible weight for a fully loaded motor coach.

GCWR: Gross Combination Weight Rating is the value specified by the manufacturer of the vehicle as the maximum allowable loaded weight of this motor coach and any towed trailer or towed vehicle.

UVW: Unloaded Vehicle Weight is the weight of this motor coach as built at the factory with full fuel, engine oil and coolants. Does not include cargo, fresh water, propane gas or dealer-installed accessories.

NCC: Net Carrying Capacity is the maximum weight of all occupants, including the driver, personal belongings, food, fresh water, waste water, propane gas, tools, tongue weight of towed vehicle, dealer-installed accessories, etc., that can be carried by the motor coach.

Specifications supplied by the chassis manufacturer.

Bay Star Sport and Bay Star R-Values:

Roof R-Value = 16

Sidewall R-Value = 11

Floor R-Value = 11

FEATURES & OPTIONS



EXTERIOR (III)

EXTERIOR FEATURES

Exterior Masterpiece Full Painted Graphics with Clearcoat Finish

Durashield™ Protection on Front Cap

Lighted Exterior Storage Compartments

Automatic Step for Entrance Door

Convex Exterior Mirrors with Defrost

Rear Hitch for Towing Car

Assist Handle at Entrance Door

Undercoating

Mud Flaps

Hydraulic Leveling Jacks

OPTIONS

Convex Exterior Mirrors with Defrost and Remote Control

Rear Ladder

Flag Pole Bracket

Exterior Kitchen*

Temporary Windshield Protection for Transport

CONSTRUCTION FEATURES

BriteTEK™ Roof with Walkable Deck

Gelcoated Fiberglass Exterior Sidewalls, Front & Rear Caps

Aluminum-Frame Sidewalls & Roof Construction, 16" on center

5/8" Foam Insulation Laminated in Sidewalls & Ceiling

OPTIONS

Polar Pak R19 Batten Insulation in Roof

MECHANICAL & ELECTRICAL (\$\otimes\$)



PLUMBING

WINDOWS, AWNINGS & VENTS

One Piece Tinted Windshield

Frameless Single Pane Tinted Safety-Glass Windows

Power Vent in Kitchen and Bathroom

Skylight Above Shower

Dometic® Weather Pro Side Awning with Aluminum Weather Shield

Slideout Covers

OPTIONS

Frameless Double-Pane Tinted Safety Glass Windows

Rear Window in Bedroom*

Fantastic Vent with Rain Sensor in Kitchen & Bathroom

Bunk Windows*

CHASSIS FEATURES

Ford® F-53 Chassis 22.000 lb. on 30'-34' Floor Plans

Ford® F-53 Chassis 24.000 lb. on 35' Floor Plans

Cruise Control

Tilt Steering Wheel

Aluminum Wheels

AIR CONDITIONING & HEATING

13.5M Brisk® Central Air Conditioner

Dash Heater and Air Conditioner

Defrost Fans Built into Front Overhead

Propane Gas Furnace with Ducted Heat

OPTIONS

15.0M Penguin™ Heat Pump Air Conditioner*

Two 13.5 Penguin Heat Pump A/C, 5.5 Onan Generator, 50 Amp Electrical Service with Energy Management System

Auxiliary Heater in Bedroom

ELECTRICAL FEATURES

4.0 kW Cummins Onan® Generator with Remote Switch and Automatic Changeover

30 Amp Electrical Service with Flexible Cord and Automatic Transfer Switch

Two 12 Volt House Batteries

Battery Disconnect Switch for House Battery

12 Volt Auxiliary Receptacle on Dashboard

45 Amp Converter

Daytime Running Lights

Emergency Engine Start Switch

LED Ceiling Lights

Manually Operated Hold-To-Run Slideout Switch

Cable TV Connection

10 Watt Solar Panel to Charge Chassis Battery

1000 Watt Inverter Run to Drain Lift Pump & TVs on 3403 Floor Plans

Lights in Wardrobes

USB Chargers at Driver/Passenger Seat Area

OPTIONS

1000 Watt Inverter Run to TVs*

50 Amp Electrical Service*

Solar Prep Rated for 1200 Watts with Six Gauge Wire from Roof to House Battery Compartment

PLUMBING & BATH FEATURES

Demand Water System

Sewage Holding Tank Rinse

Water Heater Bypass System

Dometic® 310 China Bowl Stool

ABS Shower Surround with Shower Door

Systems Monitor Panel

Exterior Shower

OPTIONS

Water Filter for Entire Unit



ENTERTAINMENT (

INTERIOR FEATURES

Vinyl Ceiling Panels

Decorative Wall Art

Vinyl Floor in Kitchen, Living Area and Bathroom

Carpeting in Bedroom and on Slideout Floors

Interior Assist Handle at Main Entrance Door

Quilted Bedspread, Bed Scarf & Accent Pillow

Inlaid Six Panel Design Interior Passenger Doors

Auto Motion Manual Double Roller Shades on Windows Behind Driver/Passenger Area

Auto Motion Power Shade at Windshield & Manual Shades at Driver & Passenger Side Windows

Dash Panel Color Coordinated ABS

10 Bc Fire Extinguisher, Smoke Detector, Propane and Carbon Monoxide Detector

Shoe Storage Located in Entrance Door Step Compartment

Waste Basket in Kitchen Base

OPTIONS

Vinyl Tile Floor in Place of Vinyl Wood Floor

CABINETS & FURNITURE

Calypso Glazed Maple Mitered Designer Cabinet Doors - Matte Finish

Drawers with Full-Extension Guides

Polished Solid Surface Countertop in Kitchen with Stainless Steel Sink

Solid Surface Countertops in Bathroom and Bedroom

Flexsteel® Ultralux Leather Sofa and Front Seats

Lifts on Bed Top

Smooth-Top Mattress

Passenger Seat Work Station

Manual Foot Rest on Passenger Seat

Pullout Pantry Shelves*

Concealed Hinges on Cabinet Doors

OPTIONS

Astoria Glazed Maple Mitered Designer Cabinets - Matte Finish

Sienna Glazed Maple Mitered Designer Cabinets - Matte Finish

Combination Desk with Buffet Dinette Table, 2 Fixed & 2 Folding Chairs

Combination Desk/Dinette with Free Standing Hidden Leaf Table, 2 Fixed & 2 Folding Chairs

Buffet Dinette with Free Standing Table

Buffet Dinett

Free Standing Hidden Leaf Dinette Table, 2 Fixed & 2 Folding Chairs*

Drop Down Bunk Bed Over Driver/Passenger Seats with Electric Release Latches*

Drop Down Bunk Bed Over Driver/Passenger Seats with Electric Release Latches and 32" TV in Front Overhead*

Plush Pillow Top Mattress

Folding Cockpit Table

Hide-A-Bed Sofa

Off Door Side-Side Opening Hide-A-Bed Sofa*

Off Door Side 74" Fold-N-Tumble Sofa with Air Mattress*

Side Opening Hide-A-Bed Sofa*

Six Way Power for Driver Seat

84" Hide-A-Bed Sofa*

87" Bunk Sofa*

APPLIANCES & ACCESSORIES

Three-Burner Range with Oven

30" Over-the-Range Microwave

Norcold® 8 Cf. Refrigerator

Raised Panel Refrigerator Door Insert Panel

6 gal. Gas/Electric Water Heater with Electronic Ignition

OPTIONS

Frigidaire 10 Cf. Refrigerator with Dedicated 1000 Watt Pure Sine Inverter & 2 Extra Batteries

Norcold 12 Cf. 4-Door Refrigerator with Icemaker*

Icemaker Added to Standard Norcold Refrigerator with Heated Water Line

30" Convection Microwave with 3 Burner Cooktop

Fireplace in Living Area (Requires 50 amp Service Option)*

110 Volt Heat Pads for Holding Tanks

Icemaker Added to Standard Norcold® Refrigerator

AUDIO, VIDEO & ACCESSORIES

Sony LED TV & DVD Player in Living and Bedroom Areas (TV Sizes Vary per Floor Plan)

Dash Radio/CD Player with Harman/JBL 180 Watt Sound System

Rearview Colored Monitor System with Audio

Winegard Digital TV Antenna

Satellite Dish Prep on Roof

High Definition Component Wiring

TV Jack and 110 Volt Recept in Door Side Exterior Storage Compartment

Bluetooth Microphone for Sony Dash Radio

OPTIONS

32" LED TV in Front Overhead

32" LED TV in Exterior Storage Compartment*

32" LED TV Exterior TV Only*

Blu-ray Disc Players

Side View Cameras Displayed onto Rearview Monitor Screen

Sirius Radio Capability with Antenna (Does Not Include Monthly Subscription)

Bose Solo 5 Soundbar Sound System

WiFiRanger Skypro Pack Router

Xite Dash Radio, 6" Monitor with Rand McNally Navigation

Winegard Automatic Open Face Satellite Dish

Winegard® Automatic Dome Satellite Dish

Winegard in Motion Dome Satellite Dish

Winegard Automatic Open Face SWM Satellite

Winegard Cellular In Motion WiFi

Winegard Cellular In Motion WiFi Prep

*Check with dealership on floor plan availability.

The content in our literature depicts and describes products that are subject to change. For the most recent images and information, please visit NewmarCorp.com.

THE NEWMAR CUSTOMER EXPERIENCE

The Newmar Difference goes beyond our industry-leading motor coaches to deliver you with an unrivaled ownership experience.



QUALITY FROM THE START

Every Newmar is crafted one at a time by folks who have spent an average of eight years building them. And each coach we assemble must undergo more than 1,000 quality checks before ever leaving the Newmar factory.



EVERYTHING IN ONE PLACE

As a Newmar owner, you'll find resources specific to your coach through **Newgle**, an easy-to-use knowledge base that houses everything from user guides to technical support documents.



FRIENDS FOR LIFE

Join Newmar and meet fellow owners through the **Newmar Kountry Klub**, a top social club for RV travelers. Or, connect using the world's only social sharing network created for RVers, by RVers — **RoadLens.io**.



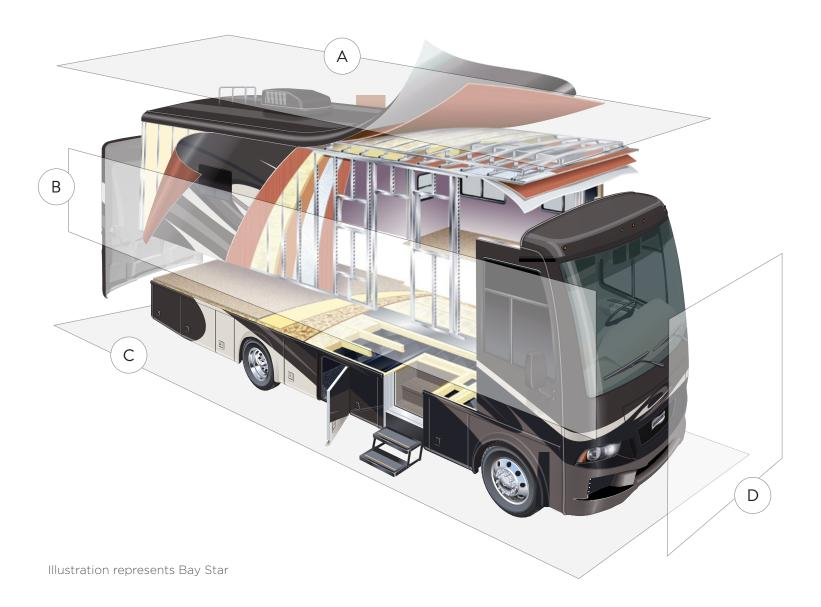
SEAMLESS SERVICE

Available 24/7, our service specialists guarantee dealer repair authorization within four hours, and all in-stock parts ship the same day, free of charge. If a part is out of stock, we'll pull it from our production floor or order the part from the appropriate vendor right away.



ROCK-SOLID WARRANTY COVERAGE

All models include a 1-year/unlimited mileage limited warranty and a 5-year, non-transferable structural warranty that covers your vehicle's superstructure in the event it fails to perform. Ask your Newmar dealer for details.



A. ROOF

BriteTEK™ Roof with Walkable Decking

Batten Insulation

A/C Ducting

16" on Center Aluminum Framing

Kraft Paper Vapor Barrier

5/8" Bead Foam

3/16" Panel

Padded Vinyl Overlay

B. SIDEWALL

Interior Wall Panel

5/8" Bead Foam

Kraft Paper Vapor Barrier

Batten Insulation

Composite One-Piece Gelcoat Exterior Sidewall

Aluminum Framing

C. FLOOR

Carpet

Carpet Padding

5/8" Floor Decking

Batten Insulation

16" on Center Wood Framing

Polyethylene Moisture Barrier

D. EXTERIOR

13.5M Brisk Central Air Conditioner

One-Piece Windshield

Frameless, Tinted Safety-Glass Windows

OUR PARTNERS

Newmar Quality Begins With The Company We Keep

Newmar only works with suppliers dedicated to providing our customers with unrivaled quality, comfort and convenience.

Best-in-class performance from names you can trust. At Newmar, that's our difference, and our promise.

BASF

The Coatings division of BASF is a global expert in the development and production of innovative and sustainable OEM and refinish coatings. Coatings by BASF – solutions beyond your imagination.

Flexsteel

Flexsteel Recreation offers innovative furniture designed for a life that rarely sits still. Comfortable and space-saving, Flexsteel furniture ensures your RV is always ready for dining, sleeping or hosting guests.

Freightliner Custom Chassis

Freightliner Custom Chassis are renowned for their exceptional ride, excellent maneuverability, advanced chassis technology, and nationwide 24/7 factory-direct support.

Industrial Finishes

Industrial Finishes has supported RV manufacturers for over four decades. The Industrial Finishes paint process delivers uncompromising quality, providing your coach with a true Masterpiece™ finish.

Sony

Beautifully designed Sony TVs & Blu-ray players deliver an immersive picture and true-to-life sound. Revolutionize every aspect of your home entertainment experience with Sony.

Spartan Motors

An American company with over 30 years of experience designing and manufacturing the premier motorhome chassis, which deliver superior performance, exceptional safety ratings, and industry-leading technology.

















THE NEWMAR LEGACY

50 years, built one by one.

Driven to engineer and build the highest-quality RVs the world had ever seen, Marvin Miller and Marvin Newcomer founded Newmar Corporation in 1968.

The pair set up shop in the small Midwest woodworking town of Nappanee, Indiana, where they discovered the people who would establish Newmar as a leading RV manufacturer over the next half century. Artisans and engineers, product designers and quality-control experts to whom being the best is more important than being the biggest.

As we move toward 100 years as a company, our products will continue to evolve. But one thing that will never change is our commitment to hand-crafting excellence, one coach at a time.





